This factsheet is as at 28 March 2024 unless otherwise specified.

Xtrackers S&P Global Infrastructure Swap UCITS ETF 1C a sub fund of Xtrackers

At a Glance

Fund information

Fund Currency

Domicile

Custodian

All-in fee1

Fund launch date

Share class currency

Portfolio Methodology

Sub-Portfolio Manager

Investment Manager

Income treatment

NAV per Share **Total Fund Assets**

Active swap counterparties

Total Shares Outstanding

Please see additional information / Glossary

ISIN

- Provides diversified exposure to global Equities

- Provides diversified exposure to 75 infrastructure stocks from global developed and emerging markets

- Index includes 30 utilities companies, 30 transportation companies and 15 energy companies

LU0322253229

15 January 2008

Substitute Basket + Swap

DWS Investments UK Ltd

DWS Investments UK Ltd

State Street Bank International GmbH, Luxembourg

Luxembourg

Branch

0.60% p.a.

Capitalising

USD 54.52

3.89 Million

USD 212.15 Million

USD

USD

Reference Index key features

The S&P Global Infrastructure Index aims to reflect the performance of the following market

- The 75 Largest companies in the energy, transportation and utilities industries

- Covers approximately 80% of free-float market capitalisation

- Weighted by free-float adjusted market capitalisation, largest component capped at 5%

- Reviewed on a semiannual basis

Additional information on the index, selection and weighting methodology is available at www.us.spindices.com

Key Risks

- -The value of your investment may go down as well as up and past performance does not predict future returns. Investor capital may be at risk up to a total loss.
- The Fund is exposed to less economically developed economies (known as emerging markets) which involve greater risks than well developed economies. Political unrest and economic downturn may be more likely and will affect the value of vour investment.
- The value of an investment in shares will depend on a number of factors including, but not limited to, market and economic conditions, sector, geographical region and political events.
- The Fund has a focus on a single or narrow range of industry, sector or types of companies and performance may not reflect a rise in broader markets.
- The Fund will enter into a derivative with a counterparty. If the counterparty fails to make payments (for example, it becomes insolvent) this may result in your investment suffering a loss.



Cumulative performance figures

	1 Month	3 Months	6 Months	1 Year	3 Years	Annualised Volatility
Share Class	4.55%	1.12%	11.84%	2.89%	13.61%	17.54%
Index	4.55%	1.13%	11.96%	3.13%	14.41%	19.16%
Tracking Difference	-0.00%	-0.01%	-0.13%	-0.24%	-0.79%	-
Tracking Error	0.10%	0.11%	0.11%	0.12%	0.23%	-

Calendar year performance figures

Rolling performance figures

	2019	2020	2021	2022	2023	YTD	
Share Class	25.66%	-6.70%	10.70%	-1.22%	5.45%	1.12%	
Index	25.97%	-6.49%	11.04%	-0.99%	5.78%	1.13%	
Tracking Difference	-0.31%	-0.21%	-0.34%	-0.23%	-0.33%	-0.01%	
Tracking Error	0.15%	0.21%	0.16%	0.37%	0.12%	0.11%	



Source: DWS Index Provider

*Restructuring event(s): 31 December 2009 to date Index: S&P Global Infrastructure Index | Performance shown: ETF NAV (USD) vs index (USD) 15 January 2008 to 31 December 2009 Index: S&P Global Infrastructure TR Index

| Performance shown: ETF NAV (USD) vs index (EUR).

Tracking Error and Tracking Difference calculations were reset on 31 December 2009.

	3/14 - 3/15	3/15 - 3/16	3/16 - 3/17	3/17 - 3/18	3/18 - 3/19	3/19 - 3/20	3/20 - 3/21	3/21 - 3/22	3/22 - 3/23	3/23 - 3/24	Sino laur
Share Class	3.39%	-4.38%	10.16%	3.85%	7.67%	-22.13%	35.56%	15.62%	-4.49%	2.89%	2.79
Index	3.93%	-3.82%	10.69%	4.20%	8.19%	-21.91%	35.99%	15.86%	-4.25%	3.13%	-
Tracking Difference	-0.53%	-0.56%	-0.53%	-0.34%	-0.52%	-0.22%	-0.43%	-0.25%	-0.24%	-0.24%	-
Tracking Error	0.03%	0.03%	0.04%	0.20%	0.17%	0.15%	0.23%	0.13%	0.37%	0.12%	-

Past performance does not predict future returns.

Morgan Stanley Capital Services LLC

THINK ETF. THINK X.

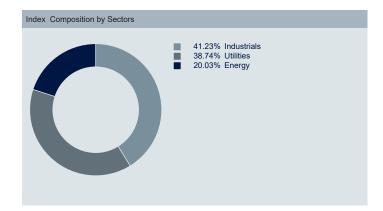
This factsheet is as at 28 March 2024 unless otherwise specified.

Top 10 index constituents						
Issuer	ISIN	Weight				
AENA SME	ES0105046009	5.64%				
TRANSURBAN GRP REIT	AU000000TCL6	5.27%				
ENBRIDGE ORD	CA29250N1050	4.59%				
NEXTERA ENERGY ORD	US65339F1012	4.34%				
AUCKLAND INTERNATIONAL AIRPORT ORD	NZAIAE0002S6	3.35%				
GRUPO AEROPORTUARIO ADR REP 10 B ORD	US4005061019	3.13%				
SOUTHERN	US8425871071	3.13%				
IBERDROLA SA	ES0144580Y14	3.09%				
DUKE ENERGY CORP	US26441C2044	3.05%				
GETLINK ORD	FR0010533075	2.73%				


S&P Global Infrastructure Index Source: Index provider as at 29 December 2023 Figures may not always add up to 100.00% due to rounding

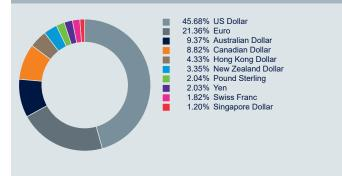
Index Composition by Countries





Index information S&P Global Infrastructure Index Index Name S&P Dow Jones Indices LLC Index Provide SPGTINNT Bloomberg Symbo Index Type Total Return Net Index Base Currency USD Number of Index constituents 76 Dividend Yield 3.92% Index PE Ratio (Trailing) 15.82 Index PE Ratio (Forward) 15.98 Index Rebalance Frequency Quarterly Source: Index Provider





Further information on Xtrackers ETFs

Team 2, Boulevard Konrad Adenauer L-1115 Luxembourg Telephone: +352 42 101 8190

DWS Investment S.A. | Xtrackers ETF Hotline: +44 (0)20 7547 1747 Website: www.Xtrackers.com E-Mail: Xtrackers@dws.com

Additional Information

A Glossary of Terms is available at Xtrackers.com.

ETF performance is shown on NAV basis, net of fees and index replication costs. Index performance is calculated on a total return basis. On restructuring event dates, index values are re-based to match the index level of the previous index. Volatility is calculated since launch of the share class.

Disclaimer

This document is intended as marketing communication does not create any legally binding obligations on the part of DWS Group GmbH & Co. KGaA and/or its affiliates (DWS). This document does not constitute investment advice. Without limitation, this document does not constitute an offer, an invitation to offer or a recommendation to enter into any transaction

In additionent does not constitute investment advice. Without limitation, this document does not constitute an offer, an invitation to offer or a recommendation to enter into any transaction. Before making an investment decision, investors need to consider, with or without the assistance of an investment adviser, whether the investments and strategies described or provided by DWS are appropriate in light of their particular investment needs, objectives and financial circumstances. Information in this document has been obtained or derived from sources believed to be reliable and current. However, accuracy or completeness of the sources cannot be guaranteed. According to the information in the sales prospectus distribution of the products mentioned in this document is subject to restrictions of the relevant jurisdictions. This document and the information contained herein may only be distributed and published in jurisdictions in which such distribution and publication is permissible in accordance with applicable law in those jurisdictions. Direct or indirect distribution of this document is prohibited in the USA as well as to or for the account of US persons and persons residing in the USA. Xtrackers is an undertaking for collective investment in transferable securities (UCITS) in accordance with the applicable laws and regulations and set up as open-ended investment company with variable capital and secretated liability amongs its respective compartments.

Xtrackers is an undertaking for collective investment in transferable securities (UCITS) in accordance with the applicable laws and regulations and set up as open-ended investment company with variable capital and segregated liability amongst its respective compartments. Investors must buy and must usually sell shares in Xtrackers UCITS ETFs on a secondary market with the assistance of an intermediary (e.g. a stockbroker) and may incur fees for doing so. In addition, investors may pay more than the current net asset value when buying shares and may receive less than the current net asset value when selling them. Before making any investment decision, investors should refer to the Risk Factors in the Prospectus and Key Information Document. Tax treatment of the Xtrackers UCITS ETFs depends on the individual circumstances of each investor. Xtrackers is incorporated in the Grand Duchy of Luxembourg, is registered with the Luxembourg Trade and Companies' Register under number B-119.899 and has its registered office at 49, avenue J.F. Kennedy, L-1855 Luxembourg. DWS Investment S.A. acts as the management company of Xtrackers. The Investment Company may decide to terminate the arrangements made for the marketing of this fund. Complete information on the Fund, including all risks and costs, can be found in the relevant current prospectus. Together with the relevant key information document, these constitute the only binding sales documents for the Fund in Newstore they down on in English from DWS Investment S.A. acts on the single they with regulatory information, as well as the danauer, L-1115 Luxembourg, in printed form free of charge, or available in respective languages from Germany: https://eff.dws.com/ie-at/ Belgium: https://eff.dws.com/ie-at/ Belgium: https://eff.dws.com/ie-at/ Belgium: https://eff.dws.com/ie-ad/ Bully and and Bully and and Bully and

Index Disclaimer

The Index is a product of S&P Dow Jones Indices LLC or its affiliates ("S&P DJI"). Standard & Poor's®, S&P® and Dow Jones® are registered trademarks of S&P DJI and have been licensed for use by the Fund. The Fund is not sponsored, endorsed, sold or promoted by S&P DJI. S&P DJI does not make any representation regarding the advisability of investing in the Fund nor do they have any liability for errors, omissions or interruptions in the Index.

THINK ETF. THINK X.