This factsheet is as at 28 March 2024 unless otherwise specified.

# Xtrackers S&P 500 Swap UCITS ETF 1C

## a sub fund of Xtrackers

#### At a Glance

- Exposure to US-American equities
- Provides diversified exposure to the 500 largest blue chip US stocks

#### Reference Index key features

The S&P 500 Index aims to reflect the performance of the following market:

- The 500 Largest companies listed in the USA
- Covers approximately 80% of free-float market capitalisation
- Weighted by free-float adjusted market capitalisation
- Reviewed on a quarterly basis

Additional information on the index, selection and weighting methodology is available at www.us.spindices.com

Fund information	
ISIN	LU0490618542
Share class currency	USD
Fund Currency	USD
Fund launch date	26 March 2010
Share class launch date	26 March 2010
Domicile	Luxembourg
Portfolio Methodology	Substitute Basket + Swap
Sub-Portfolio Manager	DWS Investments UK Ltd
Investment Manager	DWS Investments UK Ltd
Custodian	State Street Bank International GmbH, Luxembourg Branch
All-in fee <sup>1</sup>	0.15% p.a.
Income treatment	Capitalising
Active swap counterparties	Barclays Bank PLC, Goldman Sachs Bank Europe SE, J.P. Morgan Securities plc, Morgan Stanley Capital Services LLC
NAV per Share	USD 103.48
Total Fund Assets	USD 9.47 Billion
Total Shares Outstanding	48.88 Million
Reporting Fund	Yes

### <sup>1</sup> Please see additional information / Glossary.

Kev	R	is	k۶

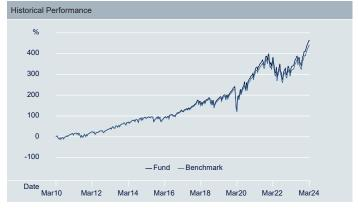
- —The value of your investment may go down as well as up and past performance does not predict future returns. Investor capital may be at risk up to a total loss.
- —The value of an investment in shares will depend on a number of factors including, but not limited to, market and economic conditions, sector, geographical region and political events.
- —The Fund is exposed to market movements in a single country or region which may be adversely affected by political or economic developments, government action or natural events that do not affect a fund investing in broader markets.
- action or natural events that do not affect a fund investing in broader markets.

  —The Fund will enter into a derivative with a counterparty. If the counterparty fails to make payments (for example, it becomes insolvent) this may result in your investment suffering a loss.

Listing and trading information						
Exchange	Bloomberg Ticker	Reuters RIC	Trading Currency			
London Stock Exchange	XSPU LN	XSPU.L	USD			
London Stock Exchange	XSPX LN	XSPX.L	GBp			
SIX Swiss Exchange	XSPX SW	XSPX.S	CHF			
Xetra	D5BM GY	D5BM.DE	EUR			
Italian Stock Exchange	XSPX IM	XSPX.MI	EUR			

Cumulative performance figures	i					
	1 Month	3 Months	6 Months	1 Year	3 Years	Annualised Volatility
Share Class	3.20%	10.51%	23.38%	29.67%	37.98%	17.58%
Index	3.18%	10.44%	23.20%	29.27%	36.66%	17.50%
Tracking Difference	0.02%	0.08%	0.19%	0.40%	1.32%	-
Tracking Error	0.03%	0.03%	0.03%	0.03%	0.03%	-

Calendar year performance figures						
	2019	2020	2021	2022	2023	YTD
Share Class	32.51%	18.37%	28.59%	-18.23%	26.08%	10.51%
Index	31.82%	17.75%	28.16%	-18.51%	25.67%	10.44%
Tracking Difference	0.69%	0.61%	0.43%	0.28%	0.41%	0.08%
Tracking Error	0.05%	0.03%	0.02%	0.03%	0.03%	0.03%



Source: DWS, Index Provider

Rolling performance figures											
	3/14 - 3/15	3/15 - 3/16	3/16 - 3/17	3/17 - 3/18	3/18 - 3/19	3/19 - 3/20	3/20 - 3/21	3/21 - 3/22	3/22 - 3/23	3/23 - 3/24	Since launch
Share Class	12.35%	1.50%	17.04%	13.92%	9.41%	-7.04%	56.34%	15.51%	-7.88%	29.67%	13.22%
Index	12.04%	1.13%	16.43%	13.32%	8.84%	-7.53%	55.56%	15.16%	-8.20%	29.27%	12.87%
Tracking Difference	0.31%	0.37%	0.61%	0.60%	0.57%	0.49%	0.78%	0.35%	0.32%	0.40%	1.73%
Tracking Error	0.03%	0.03%	0.03%	0.03%	0.03%	0.05%	0.03%	0.02%	0.03%	0.03%	0.03%

Past performance does not predict future returns.



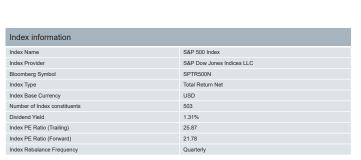
This factsheet is as at 28 March 2024 unless otherwise specified.

	Top 10 index constituents							
	Issuer	ISIN	Weight					
	APPLE ORD	US0378331005	7.05%					
	MICROSOFT-T ORD	US5949181045	6.95%					
	AMAZON.COM INC ORD	US0231351067	3.47%					
	NVIDIA ORD	US67066G1040	3.05%					
	ALPHABET INC-CL A ORD	US02079K3059	2.07%					
	META PLATFORMS ORD A	US30303M1027	1.98%					
	ALPHABET INC-CL C ORD	US02079K1079	1.75%					
	TESLA ORD	US88160R1014	1.74%					
	BERKSHIRE HATHWAY CL B ORD	US0846707026	1.62%					
	BROADCOM LIMITED ORD	US11135F1012	1.23%					

#### S&P 500 Index

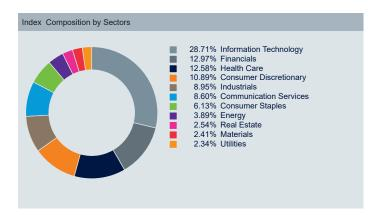
Source: Index provider as at 29 December 2023 Figures may not always add up to 100.00% due to rounding

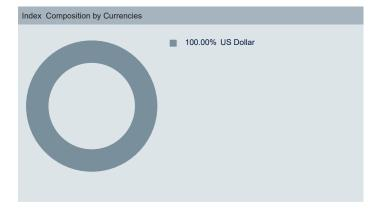




Source: Index Provider

Additional share class	Additional share classes available								
Share Class	ISIN	Currency Hedged	Income	AuM					
1D	LU2009147757	-	Distribution	USD 4.37 bn					
5C - EUR Hedged	LU2196472984	EUR	Capitalising	USD 36.63 mn					
7C - GBP Hedged	LU2196473016	GBP	Capitalising	USD 1.02 mn					





## **Further information on Xtrackers**

DWS Investments UK Limited 21 Moorfields London EC2Y 9DB United Kingdom

Hotline: +44 (0)20 7547 1747 Website: www.Xtrackers.com E-Mail: Xtrackers@dws.com

## **Additional Information**

A Glossary of Terms is available at Xtrackers.com.

ETF performance is shown on NAV basis, net of fees and index replication costs. Index performance is calculated on a total return basis. Volatility is calculated since launch of the share class.

## Disclaimer

This document is intended for information purposes only and does not create any legally binding obligations on the part of DWS Group GmbH & Co. KGaA and/or its affiliates (DWS)

This document is intended for information purposes only and does not create any legally binding obligations on the part of DWS Group GmbH & Co. KGaA and/or its affiliates (DWS). This document has been prepared without consideration of the investment needs, objectives or financial circumstances of any investor. Without limitation, this document does not constitute an offer, an invitation to offer or a recommendation to enter into any transaction.

Before making an investment decision, investors need to consider, with or without the assistance of an investment adviser, whether the investments and strategies described or provided by DWS are appropriate in light of their particular investment needs, objectives and financial circumstances.

Information in this document has been obtained or derived from sources believed to be reliable and current. However, accuracy or completeness of the sources cannot be guaranteed.

This document is not directed to, or intended for distribution to or use by, any person or entity who is a citizen or resident of or located in any locality, state, country or other jurisdiction, including the United States, where such distribution, publication, availability or use would be contrary to law or regulation or which would subject DWS to any registration or licensing requirement within such jurisdiction. Persons into whose possession this document may come are required to inform themselves of, and to observe, such restrictions.

Xtrackers is an undertaking for collective investment in transferable securities (UCITS) in accordance with the applicable laws and regulations and set up as open-ended investment company with variable capital and segregated liability amongst its respective compartments.

Investors must buy and must usually sell shares in Xtrackers UCITS ETFs on a secondary market with the assistance of an intermediary (e.g. a stockbroker) and may incur fees for doing so. In addition, investors may pay more than the current net asset value when buying shares and may receive less than

Any investment decision in relation to a fund should be based solely on the latest version of the prospectus, the audited annual and, if more recent, un-audited semi-annual reports and the Key Investor Information Document (KIID), all of which are available in English upon request to DWS Investment S.A., 2, Boulevard Konrad Adenauer, L-1115 Luxembourg or on www.Xtrackers.com. A summary of investor rights is available at www.etf.dws.com under "About Us – How to Complain?".

PAST PERFORMANCE DOES NOT PREDICT FUTURE RETURNS.

© DWS Investments UK Limited, 2024. Authorised and regulated by the Financial Conduct Authority.

## Index Disclaimer

The Index is a product of S&P Dow Jones Indices LLC or its affiliates ("S&P DJI"). Standard & Poor's®, S&P® and Dow Jones® are registered trademarks of S&P DJI and have been licensed for use by the Fund. The Fund is not sponsored, endorsed, sold or promoted by S&P DJI. S&P DJI does not make any representation regarding the advisability of investing in the Fund nor do they have any liability for errors, omissions or interruptions in the Index.