This factsheet is as at 28 March 2024 unless otherwise specified.

Xtrackers MSCI USA Swap UCITS ETF 1C

a sub fund of Xtrackers

At a Glance

- Indirect exposure to US equities
- Provides diversified exposure to large and mid-cap US equities, with 85% market representation

Reference Index key features

The MSCI Total Return Net USA Index aims to reflect the performance of the following market:

- Large and mid-cap companies listed in USA
- Covers approximately 85% of free-float market capitalisation
- Weighted by free-float adjusted market capitalisation
- Reviewed on a quarterly basis

Additional information on the index, selection and weighting methodology is available at www.msci.com

| Fund information | |
|----------------------------|---|
| ISIN | LU0274210672 |
| Share class currency | USD |
| Fund Currency | USD |
| Fund launch date | 08 January 2007 |
| Share class launch date | 08 January 2007 |
| Domicile | Luxembourg |
| Portfolio Methodology | Substitute Basket + Swap |
| Sub-Portfolio Manager | DWS Investments UK Ltd |
| Investment Manager | DWS Investments UK Ltd |
| Custodian | State Street Bank International GmbH, Luxembourg Branch |
| All-in fee ¹ | 0.15% p.a. |
| Income treatment | Capitalising |
| Active swap counterparties | Barclays Bank PLC, Citigroup Global Markets Limited, J.P. Morgan Securities plc |
| NAV per Share | USD 153.67 |
| Total Fund Assets | USD 5.69 Billion |
| Total Shares Outstanding | 28.82 Million |
| Reporting Fund | Yes |

¹ Please see additional information / Glossary.

Key Risks

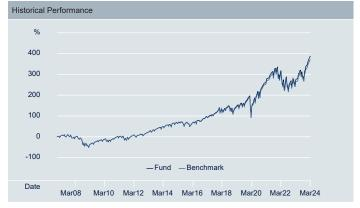
- —The value of your investment may go down as well as up and past performance does not predict future returns. Investor capital may be at risk up to a total loss.
- —The value of an investment in shares will depend on a number of factors including, but not limited to, market and economic conditions, sector, geographical region and political events.
- —The Fund is exposed to market movements in a single country or region which may be adversely affected by political or economic developments, government action or natural events that do not affect a fund investing in broader markets
- action or natural events that do not affect a fund investing in broader markets.

 —The Fund will enter into a derivative with a counterparty. If the counterparty fails to make payments (for example, it becomes insolvent) this may result in your investment suffering a loss.

| Listing and trading information | sting and trading information | | | | | | | |
|---------------------------------|-------------------------------|-------------|------------------|--|--|--|--|--|
| Exchange | Bloomberg Ticker | Reuters RIC | Trading Currency | | | | | |
| London Stock Exchange | XMUD LN | XMUD.L | USD | | | | | |
| London Stock Exchange | XMUS LN | XMUS.L | GBp | | | | | |
| SIX Swiss Exchange | XMUS SW | XMUS.S | CHF | | | | | |
| Xetra | XMUS GY | XMUS.DE | EUR | | | | | |
| Stuttgart Stock Exchange | XMUS GS | XMUS.SG | EUR | | | | | |
| Italian Stock Exchange | XMUS IM | XMUS.MI | EUR | | | | | |

| Cumulative performance figures | | | | | | | |
|--------------------------------|---------|----------|----------|--------|---------|--------------------------|--|
| | 1 Month | 3 Months | 6 Months | 1 Year | 3 Years | Annualised Volatility | |
| Share Class | 3.17% | 10.36% | 23.47% | 29.99% | 35.31% | 20.36% | |
| Index | 3.15% | 10.30% | 23.32% | 29.67% | 34.20% | 19.91% | |
| Tracking Difference | 0.02% | 0.07% | 0.15% | 0.33% | 1.10% | - | |
| Tracking Error | 0.02% | 0.02% | 0.02% | 0.02% | 0.02% | - | |

| Calendar year performance figures | | | | | | |
|-----------------------------------|--------|--------|--------|---------|--------|--------|
| | 2019 | 2020 | 2021 | 2022 | 2023 | YTD |
| Share Class | 32.52% | 21.14% | 26.85% | -19.62% | 26.81% | 10.36% |
| Index | 32.01% | 20.73% | 26.45% | -19.85% | 26.49% | 10.30% |
| Tracking Difference | 0.52% | 0.41% | 0.40% | 0.22% | 0.32% | 0.07% |
| Tracking Error | 0.03% | 0.03% | 0.02% | 0.02% | 0.02% | 0.02% |



Source: DWS, Index Provider

| Rolling performance figures | | | | | | | | | | | |
|-----------------------------|-------------|-------------|-------------|-------------|-------------|-------------|-------------|-------------|-------------|-------------|-----------------|
| | 3/14 - 3/15 | 3/15 - 3/16 | 3/16 - 3/17 | 3/17 - 3/18 | 3/18 - 3/19 | 3/19 - 3/20 | 3/20 - 3/21 | 3/21 - 3/22 | 3/22 - 3/23 | 3/23 - 3/24 | Since launch |
| Share Class | 12.37% | 0.50% | 17.23% | 13.84% | 9.28% | -7.33% | 59.07% | 13.99% | -8.69% | 29.99% | 9.70% |
| Index | 12.17% | 0.24% | 16.73% | 13.37% | 8.84% | -7.68% | 58.55% | 13.64% | -8.93% | 29.67% | 9.50% |
| Tracking Difference | 0.20% | 0.26% | 0.50% | 0.47% | 0.45% | 0.36% | 0.52% | 0.35% | 0.24% | 0.33% | 0.91% |
| Tracking Error | 0.02% | 0.05% | 0.03% | 0.03% | 0.03% | 0.03% | 0.03% | 0.02% | 0.02% | 0.02% | 0.10% |

Past performance does not predict future returns.

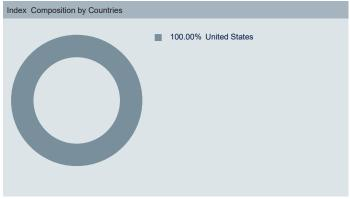


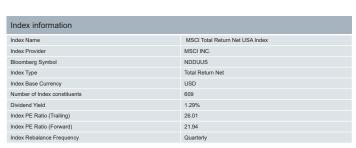
This factsheet is as at 28 March 2024 unless otherwise specified.

| Top 10 index constituents | | |
|---------------------------|--------------|--------|
| Issuer | ISIN | Weight |
| APPLE ORD | US0378331005 | 7.17% |
| MICROSOFT-T ORD | US5949181045 | 6.27% |
| AMAZON.COM INC ORD | US0231351067 | 3.37% |
| NVIDIA ORD | US67066G1040 | 2.90% |
| ALPHABET INC-CLA ORD | US02079K3059 | 1.97% |
| META PLATFORMS ORD A | US30303M1027 | 1.89% |
| ALPHABET INC-CL C ORD | US02079K1079 | 1.75% |
| TESLA ORD | US88160R1014 | 1.71% |
| BROADCOM LIMITED ORD | US11135F1012 | 1.18% |
| JPMORGAN CHASE ORD | US46625H1005 | 1.17% |

MSCI Total Return Net USA Index

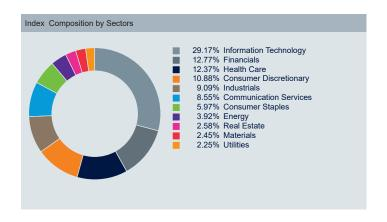
Source: Index provider as at 29 December 2023 Figures may not always add up to 100.00% due to rounding

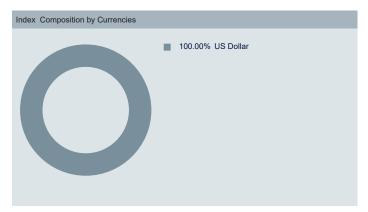






| Additional share classes available | | | | | | |
|------------------------------------|--------------|--------------|-------------|--|--|--|
| Share Class | ISIN | Income | AuM | | | |
| 1D | LU2581375073 | Distribution | USD 1.26 bn | | | |





Further information on Xtrackers

DWS Investments UK Limited 21 Moorfields London EC2Y 9DB United Kingdom

Hotline: +44 (0)20 7547 1747 Website: www.Xtrackers.com E-Mail: Xtrackers@dws.com

Additional Information

A Glossary of Terms is available at Xtrackers.com.

ETF performance is shown on NAV basis, net of fees and index replication costs. Index performance is calculated on a total return basis. Volatility is calculated since launch of the share class.

This document is intended for information purposes only and does not create any legally binding obligations on the part of DWS Group GmbH & Co. KGaA and/or its affiliates (DWS).

This document has been prepared without consideration of the investment needs, objectives or financial circumstances of any investor. Without limitation, this document does not constitute an offer, an invitation to offer or a recommendation to enter into any transaction.

Before making an investment decision, investors need to consider, with or without the assistance of an investment adviser, whether the investments and strategies described or provided by DWS are

appropriate in light of their particular investment needs, objectives and financial circumstances.

Information in this document has been obtained or derived from sources believed to be reliable and current. However, accuracy or completeness of the sources cannot be guaranteed.

This document has been obtained to derived nom sources believed to be reliable and current. However, accuracy of completeness of the sources cannot be guaranteed.

This document is not directed to, or intended for distribution to or use by, any person or entity who is a citizen or resident of or located in any locality, state, country or other jurisdiction, including the United States, where such distribution, publication, availability or use would be contrary to law or regulation or which would subject DWS to any registration or licensing requirement within such jurisdiction not currently met within such jurisdiction. Persons into whose possession this document may come are required to inform themselves of, and to observe, such restrictions. Xtrackers is an undertaking for collective investment in transferable securities (UCITS) in accordance with the applicable laws and regulations and set up as open-ended investment company with variable capital and segregated liability amongst its respective compartments.

variable capital and segregated liability amongst its respective compartments.

Investors must buy and must usually sell shares in Xtrackers UCITS ETFs on a secondary market with the assistance of an intermediary (e.g. a stockbroker) and may incur fees for doing so. In addition, investors may pay more than the current net asset value when buying shares and may receive less than the current net asset value when selling them. Before making any investment decision, investors should refer to the Risk Factors in the Prospectus and Key Investor Information Document.

Tax treatment of the Xtrackers UCITS ETFs depends on the individual circumstances of each investor.

Treatment of the Xtrackers UCITS ETFs depends on the individual circumstances of each investor.

Treatment of the Xtrackers UCITS ETFs depends on the individual circumstances of each investor.

J.F. Kennedy, L-1855 Luxembourg. DWS Investment S.A. acts as the management company of Xtrackers. The Investment Company may decide to terminate the arrangements made for the marketing of this fund.

Any investment decision in relation to a fund should be based solely on the latest version of the prospectus, the audited annual and, if more recent, un-audited semi-annual reports and the Key Investor Information Document (KIID), all of which are available in English upon request to DWS Investment S.A., 2, Boulevard Konrad Adenauer, L-1115 Luxembourg or on www.Xtrackers.com. A summary of investor rights is available at www.etf.dws.com under "About Us – How to Complain?".

PAST PERFORMANCE DOES NOT PREDICT FUTURE RETURNS.

© DWS Investments UK Limited, 2024. Authorised and regulated by the Financial Conduct Authority.

The funds or securities referred to herein are not sponsored, endorsed, or promoted by MSCI, and MSCI bears no liability with respect to any such funds or securities or any index on which such funds or securities are based. The Prospectus of Xtrackers MSCI USA Swap UCITS ETF contains a more detailed description of the limited relationship MSCI has with Xtrackers and any related funds.