

This factsheet is as at 28 March 2024 unless otherwise specified.

Xtrackers MSCI USA Consumer Discretionary UCITS ETF 1D

a sub fund of Xtrackers (IE) Plc

At a Glanco

- Direct investment in American equities
- Comprised of large and medium sized companies, covering 85% of the Consumer Discretionary sector
- Sector Specific Exposure

| Fund information | |
|--------------------------|---|
| ISIN | IE00BGQYRR35 |
| Share class currency | USD |
| Fund Currency | USD |
| Fund launch date | 12 September 2017 |
| Domicile | Ireland |
| Portfolio Methodology | Direct Replication |
| Sub-Portfolio Manager | DWS Investments UK Ltd |
| Investment Manager | DWS Investment GmbH |
| Custodian | State Street Custodial Services (Ireland) Limited |
| All-in fee ¹ | 0.12% p.a. |
| Income treatment | Distribution |
| NAV per Share | USD 73.39 |
| Total Fund Assets | USD 439.92 Million |
| Total Shares Outstanding | 5.99 Million |

¹ Please see additional information / glossary.

Reference Index key features

The MSCI USA Consumer Discretionary 20-35 Custom Index aims to reflect the performance of the following market:

- Large and mid cap companies from USA part of the Consumer Discretionary sector as classified by GICS
- Weighted by free-float adjusted market capitalization with the largest group entity in the index limited to 35% and the weight of the other entities limited to 20% with a buffer of 10% applied on these limits at each index rebalancing
- Reviewed on a quarterly basis

Additional information on the index, selection and weighting methodology is available at www.msci.com

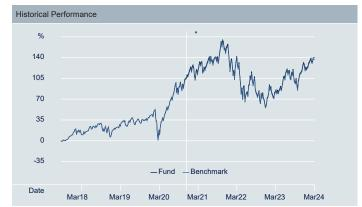
Key Risks

- —The value of your investment may go down as well as up and past performance does not predict future returns. Investor capital may be at risk up to a total loss.
- —The value of an investment in shares will depend on a number of factors including, but not limited to, market and economic conditions, sector, geographical region and political events.
- —The Fund is exposed to market movements in a single country or region which may be adversely affected by political or economic developments, government action or natural events that do not affect a fund investing in broader markets.
- The Fund has a focus on a single or narrow range of industry, sector or types of companies and performance may not reflect a rise in broader markets.

| Listing and trading information | | | | | |
|---------------------------------|------------------|-------------|------------------|--|--|
| Exchange | Bloomberg Ticker | Reuters RIC | Trading Currency | | |
| London Stock Exchange | XUCD LN | XUCD.L | USD | | |
| SIX Swiss Exchange | XUCD SW | XUCD.S | CHF | | |
| Xetra | XUCD GY | XUCD.DE | EUR | | |
| London Stock Exchange | XSCD LN | XSCD.L | GBp | | |

| Cumulative performance figures | | | | | | | |
|--------------------------------|---------|----------|----------|--------|---------|--------------------------|--|
| | 1 Month | 3 Months | 6 Months | 1 Year | 3 Years | Annualised Volatility | |
| Share Class | 0.20% | 4.98% | 18.19% | 27.97% | 9.73% | 24.27% | |
| Index | 0.19% | 4.98% | 18.19% | 27.96% | 9.72% | 24.03% | |
| Tracking Difference | 0.01% | 0.00% | -0.00% | 0.01% | 0.01% | - | |
| Tracking Error | 0.03% | 0.02% | 0.03% | 0.03% | 0.03% | - | |

| Calendar year performance figures | | | | | | | |
|-----------------------------------|--------|--------|--------|---------|--------|-------|--|
| | 2019 | 2020 | 2021 | 2022 | 2023 | YTD | |
| Share Class | 29.10% | 51.48% | 21.43% | -37.81% | 41.92% | 4.98% | |
| Index | - | - | 21.47% | -37.82% | 41.87% | 4.98% | |
| Tracking Difference | - | - | -0.04% | 0.00% | 0.04% | 0.00% | |
| Tracking Error | - | - | 0.02% | 0.02% | 0.03% | 0.02% | |



Source: DWS. Index Provider

- *Restructuring event(s): 01 December 2020 to date Index: MSCI USA Consumer Discretionary 20-35 Custom Index | Performance shown: ETF NAV (USD) vs index (USD)
- 12 September 2017 to 01 December 2020 Index: MSCI USA Consumer Discretionary Net Total Return USD Index | Performance shown: ETF NAV (USD) vs index (USD).

Index performance, Tracking Error and Tracking Difference calculations were reset on 01 December 2020.

| Rolling performance figures | | | | | | | |
|-----------------------------|-------------|-------------|-------------|-------------|-------------|-------------|-----------------|
| | 3/18 - 3/19 | 3/19 - 3/20 | 3/20 - 3/21 | 3/21 - 3/22 | 3/22 - 3/23 | 3/23 - 3/24 | Since launch |
| Share Class | 13.26% | -9.33% | 90.22% | 7.14% | -19.96% | 27.97% | 14.40% |
| Index | - | - | - | 7.17% | -19.99% | 27.96% | - |
| Tracking Difference | - | - | - | -0.03% | 0.03% | 0.01% | - |
| Tracking Error | - | - | - | 0.02% | 0.03% | 0.03% | - |

Past performance does not predict future returns.



This factsheet is as at 28 March 2024 unless otherwise specified.

| Top 10 ETF constituents | | |
|----------------------------|--------------|--------|
| Issuer | ISIN | Weight |
| AMAZON.COM INC ORD | US0231351067 | 32.54% |
| TESLA ORD | US88160R1014 | 10.93% |
| HOME DEPOT ORD | US4370761029 | 8.29% |
| MCDONALD'S ORD | US5801351017 | 4.44% |
| LOWE'S COS INC ORD | US5486611073 | 3.18% |
| BOOKING HOLDINGS ORD | US09857L1089 | 2.75% |
| TJX ORD | US8725401090 | 2.51% |
| NIKE INC -CL B ORD | US6541061031 | 2.49% |
| STARBUCKS-T ORD | US8552441094 | 2.25% |
| CHIPOTLE MEXICAN GRILL ORD | US1696561059 | 1.73% |

| ETF Fundamentals | |
|----------------------------------|-------|
| ETF PE Ratio (Forward) | 26.44 |
| ETF PE Ratio (Trailing) | 29.45 |
| Number of Securities in the Fund | 59 |

Source: DWS, 28 March 2024

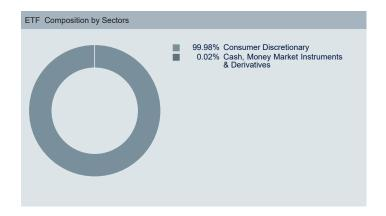
| Index information | |
|------------------------------|---|
| Index Name | MSCI USA Consumer Discretionary 20-35 Custom Index |
| Index Provider | MSCI INC. |
| Bloomberg Symbol | NU732026 |
| Index Type | Total Return Net |
| Index Base Currency | USD |
| Number of Index constituents | 58 |
| Index Rebalance Frequency | Quarterly |

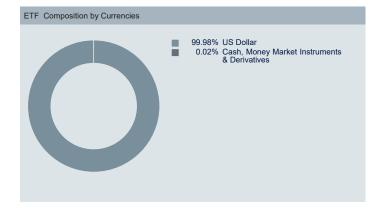
Source: Index Provider

MSCI USA Consumer Discretionary UCITS ETF

Source: DWS Figures may not always add up to 100.00% due to rounding







Further information on Xtrackers

DWS CH AG **Xtrackers** Prime Tower - Hardstrasse 201 CH-8021 Zürich

Hotline: +41 (44) 227 3747 Webseite: www.etf.dws.com/en-ch/ E-Mail: Xtrackers.Switzerland@dws.com

Additional Information

A Glossary of Terms is available at Xtrackers.com.

ETF performance is shown on NAV basis, net of fees and index replication costs. ETF performance includes reinvested dividends. Index performance is calculated on a total return basis. On restructuring event dates, index values are re-based to match the index level of the previous index. Volatility is calculated since launch of the share class.

Disclaimer

The information included in this document is intended to be advertising of the aforementioned financial services / financial products, according to Art. 68 of the Financial Services Act (FinSA). This document has been prepared without consideration of the investment needs, objectives or financial circumstances of any investor. Before making an investment decision, investors need to consider, with or without the assistance of an investment adviser, whether the investments and strategies described or provided by DWS are appropriate in light of their particular investment needs, objectives and financial circumstances information in this document has been prepared from sources believed to be reliable and current. However, accuracy or completeness of the sources cannot be guaranteed. DWS does not give tax or legal advice. Investors should seek advice from their own tax experts and lawyers, when considering investments and strategies suggested by DWS. Investments with DWS are not guaranteed. DWS does not give tax or legal advice. Investors should seek advice from their own tax experts and by the Federal Deposit Insurance Corporation ("FDIC") or any other governmental entity, and are not guaranteed by obligations of DWS or its affiliates. Investments are subject to various risks, including market fluctuations, regulatory change, counterpary risk, possible delays in repayment and loss of income and principal invested. The value of investments are subject to various risks, including market fluctuations, regulatory change, counterpary risk, possible delays in repayment and loss of income and principal invested. The value of investments are subject to various risks, including market fluctuations, regulatory or entity who is a citizen or resident of or located in any locality, state, country or other jurisdiction, including the United States, where such distribution, or entity who is a citizen or resident of or located in any locality, state, country or other jurisdiction, including the United States, where suc

Any investment decision in relation to a fund should be based solely on the latest version of the prospectus, the audited annual and, if more recent, un-audited semi-annual reports and the Key Information Document (KID Any investment decision in relation to a fund should be abset solerly on the latest version of the prospectus, including and in investment and in investment to a construct ("BiB")), all of which are available in English upon request to DWS Investment S.A., 2, Boulevard Konrad Adenauer, L-1115 Luxembourg or on www.Xtrackers.com. Investors can also request these documents from the registered office of the Swiss Representative at DWS CH AG, Hardstrasses 201, CH-8005 Zurich or on https://ett.dws.com/en-ch/ in English and https://ett.dws.com/de-ch/ in German. In respect of the unit officered in Switzerland, the place of performance is the registered office of the Representative or at the regi

Index Disclaimer

The funds or securities referred to herein are not sponsored, endorsed, or promoted by MSCI, and MSCI bears no liability with respect to any such funds or securities or any index on which such funds or securities are based. The Prospectus of Xtrackers MSCI USA Consumer Discretionary UCITS ETF contains a more detailed description of the limited relationship MSCI has with Xtrackers and any related funds.