

This factsheet is as at 28 March 2024 unless otherwise specified.

# Xtrackers S&P 500 ESG UCITS ETF 1C

a sub fund of Xtrackers (IE) Plc

#### At a Glance

- Exposure to US-American equities with the added benefits of ESG
- Provides diversified exposure to the largest blue chip US stocks with high ESG performance relative to their sector peers.

Fund information	
ISIN	IE0007ULOZS8
Share class currency	USD
Fund Currency	USD
Fund launch date	06 December 2022
Domicile	Ireland
Portfolio Methodology	Direct Replication
Sub-Portfolio Manager	DWS Investments UK Ltd
Investment Manager	DWS Investment GmbH
Custodian	State Street Custodial Services (Ireland) Limited
All-in fee <sup>1</sup>	0.08% p.a.
Income treatment	Capitalising
NAV per Share	USD 47.24
Total Fund Assets	USD 52.91 Million
Total Shares Outstanding	1.12 Million
<sup>1</sup> Please see additional information / glossary	

<sup>&</sup>lt;sup>1</sup> Please see additional information / glossary.

#### Reference Index key features

The S&P 500 ESG Index aims to reflect the performance of the following market:

- Targets 75% of the market capitalisation within each GICS industry group of the S&P 500 Index, using the S&P DJI ESG Scores.
- -Applies exclusions based on companies' involvement in specific business activities, violation of the principles of the United Nations' Global Compact (UNGC), and ESG performance relative to GICS industry group.
- Weighted by free-float adjusted market capitalisation
- Reviewed on quarterly basis

Additional information on the index, selection and weighting methodology is available at www.us.spindices.com

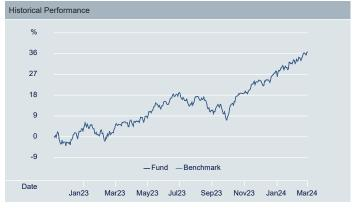
## **Key Risks**

- —The value of your investment may go down as well as up and past performance does not predict future returns. Investor capital may be at risk up to a total loss.
- —The value of an investment in shares will depend on a number of factors including, but not limited to, market and economic conditions, sector, geographical region and political events.
- —The Fund is exposed to market movements in a single country or region which may be adversely affected by political or economic developments, government action or natural events that do not affect a fund investing in broader markets.

Listing and trading information			
Exchange	Bloomberg Ticker	Reuters RIC	Trading Currency
Xetra	XZSP GY	XZSP.DE	EUR
SIX Swiss Exchange	XZSP SW	XZSP.S	CHF
London Stock Exchange	XZSS LN	XZSS.L	GBP
London Stock Exchange	XZSP LN	XZSP.L	USD
Italian Stock Exchange	XZSP IM	XZSP.MI	EUR

Cumulative performance figures					
	1 Month	3 Months	6 Months	1 Year	Annualised Volatility
Share Class	3.30%	10.10%	22.84%	30.04%	13.23%
Index	3.30%	10.07%	22.77%	29.87%	13.26%
Tracking Difference	0.01%	0.03%	0.08%	0.17%	-
Tracking Error	0.02%	0.02%	0.02%	0.04%	-

Calendar year performance figures		
	2023	YTD
Share Class	27.46%	10.10%
Index	27.36%	10.07%
Tracking Difference	0.10%	0.03%
Tracking Error	0.04%	0.02%



Source: DWS, Index Provider

Rolling performance figures			
	3/23 - 3/24	Since launch	
Share Class	30.04%	27.02%	
Index	29.87%	26.92%	
Tracking Difference	0.17%	0.11%	
Tracking Error	0.04%	0.04%	

Past performance does not predict future returns.



This factsheet is as at 28 March 2024 unless otherwise specified.

Top 10 ETF constituents			
Issuer	ISIN	Weight	
MICROSOFT-T ORD	US5949181045	9.55%	
APPLE ORD	US0378331005	7.60%	
NVIDIA ORD	US67066G1040	6.82%	
AMAZON.COM INC ORD	US0231351067	5.04%	
ALPHABET INC-CLA ORD	US02079K3059	2.72%	
ALPHABET INC-CL C ORD	US02079K1079	2.29%	
LILLY ORD	US5324571083	1.90%	
JPMORGAN CHASE ORD	US46625H1005	1.77%	
TESLA ORD	US88160R1014	1.49%	
UNITEDHEALTH GRP ORD	US91324P1021	1.40%	

ETF Fundamentals	
ETF PE Ratio (Forward)	21.90
ETF PE Ratio (Trailing)	27.27
Number of Securities in the Fund	316

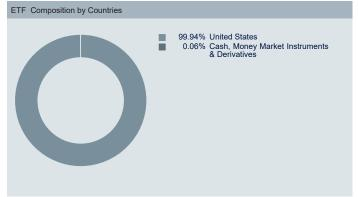
Source: DWS, 28 March 2024

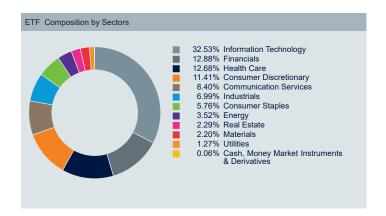
Index information	
Index Name	S&P 500 ESG Index
Index Provider	S&P Dow Jones Indices LLC
Bloomberg Symbol	SPXESUN
Index Type	Total Return Net
Index Base Currency	USD
Number of Index constituents	315
Index Rebalance Frequency	Annual

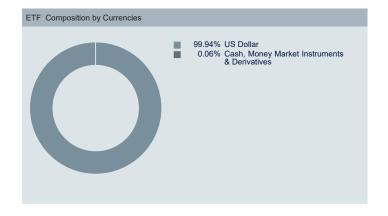
Source: Index Provider

#### S&P 500 ESG UCITS ETF

Source: DWS Figures may not always add up to 100.00% due to rounding







#### **Further information on Xtrackers**

DWS CH AG **Xtrackers** Prime Tower - Hardstrasse 201 CH-8021 Zürich

Hotline: +41 (44) 227 3747 Webseite: www.etf.dws.com/en-ch/ E-Mail: Xtrackers.Switzerland@dws.com

### **Additional Information**

A Glossary of Terms is available at Xtrackers.com.

ETF performance is shown on NAV basis, net of fees and index replication costs. Index performance is calculated on a total return basis. Volatility is calculated since launch of the share class.

#### Disclaimer

Disclaimer

The information included in this document is intended to be advertising of the aforementioned financial services / financial products, according to Art. 68 of the Financial Services Act (FinSA). This document has been prepared without consideration of the investment needs, objectives or financial circumstances of any investors. Before making an investment decision, investors need to consider, with or without the assistance of an investment adviser, whether the investments and strategies described or provided by DWS are appropriate in light of their particular investment needs, objectives and financial circumstances. Information in this document has been obtained or derived from sources believed to be reliable and current. However, accuracy or completeness of the sources cannot be guaranteed. DWS does not give tax or legal advice. Investors should seek advice from their own tax experts and lawyers, when considering investments and strategies suggested by DWS. Investments with 90 Mes are not guaranteed. DWS are not guaranteed. Unless notified to the contrary in a particular case, investment instruments are not insured by the Federal Deposit Insurance Corporation ("FDIC") or any other governmental entity, and are not guaranteed by obligations of DWS or its affiliates.

Investments are subject to various risks, including market fluctuations, regulatory change, counterparty risk, possible delays in repayment and loss of income and principal invested. The value of investments are subject to various risks, possible delays in repayment and loss of income and principal invested. The value of investments are subject to various risks, possible delays in repayment and loss of income and principal invested. The value of investments are subject to law or regulation or which would subject DWS to any registration or licensing requirement within such jurisdiction, including the United States, where such distribution, publication, availability or use would be contrary to law or regulation or which would subject DWS t

Any investment decision in relation to a fund should be based solely on the latest version of the prospectus, the audited annual and, if more recent, un-audited semi-annual reports and the Key Information Document (KID Any investment decision in relation to a fund should be abset solerly on the latest version of the prospectus, in the adulted annual and, in Indicated we demind in a finite recent, in relation to a fund should be a considered from the registered office of the Swiss Representative at DWS CH AG, Hardstrasses 201, CH-8005 Zurich or on https://ett.dws.com/en-ch/ in English and https://ett.dws.com/de-ch/ in German. In respect of the united office of the Polace of performance is the registered office of the Representative or at the registered office of the Representative at DWS CH AG, Hardstrasses 201, CH-8005 Zurich or on https://ett.dws.com/en-ch/ in English and https://ett.dws.com/de-ch/ in German. In respect of the united office of the Representative of the place of performance is the registered office of the Representative or at the re

#### **Index Disclaimer**

The Index is a product of S&P Dow Jones Indices LLC or its affiliates ("S&P DJI"). Standard & Poor's®, S&P® and Dow Jones® are registered trademarks of S&P DJI and have been licensed for use by the Fund. The Fund is not sponsored, endorsed, sold or promoted by S&P DJI. S&P DJI does not make any representation regarding the advisability of investing in the Fund nor do they have any liability for errors, omissions or interruptions in the Index.