WS **Xtrackers**

Xtrackers USD Corporate Bond Short Duration SRI PAB UCITS ETF 2C - EUR Hedged

a sub fund of Xtrackers (IE) Plc

At a Glance

- Direct investment in USD denominated corporate bonds
- Investment grade bonds only with maturities between 1 month and 5 years.

- Index excludes issuers with an unfavourable ESG rating as well as issuers involved in business activities that are restricted according to pre-defined Business Involvement Screens.

- Index seeks to align with the objectives of the Paris Agreement and excludes issuers which do not comply with the minimum standards laid out for EU Paris Aligned Benchmarks in the PAB Regulation.

- EUR Hedged.

IE00BFMKQ930
EUR
USD
06 March 2018
06 November 2018
Ireland
Direct Replication
DWS Investments UK Ltd
DWS Investment GmbH
State Street Custodial Services (Ireland) Limited
0.21% p.a.
Capitalising
Yes
EUR 18.39
EUR 104.68 Million
1.36 Million

* ETF invests in all or in a representative sample of securities of the underlying index. Please see additional information / glossary.

Listing and trading information					
Exchange	Bloomberg Ticker	Reuters RIC	Trading Currency		
Xetra	XYLE GY	XYLE.DE	EUR		
BX Berne eXchange	XYLE BW	XYLE.BN	CHF		

Cumulative performance figures						
	1 Month	3 Months	6 Months	1 Year	3 Years	Annualised Volatility
Hedged Share Class	0.49%	0.21%	3.39%	2.81%	-4.95%	5.13%
Unhedged Share Class	0.62%	0.58%	4.24%	4.72%	0.24%	4.91%
Index	0.65%	0.65%	4.36%	4.95%	-	7.69%
Tracking Difference	-0.04%	-0.08%	-0.11%	-0.23%	-	-
Tracking Error	0.08%	0.14%	0.10%	0.08%	-	-

Calendar Year Performance Figures as of 28 March 2024

	2019	2020	2021	2022	2023	YTD
Hedged Share Class	13.27%	8.69%	-0.37%	-10.57%	3.56%	0.21%
Unhedged Share Class	16.69%	10.56%	0.55%	-8.66%	5.80%	0.58%
Index	-	-	-	-	6.00%	0.65%
Tracking Difference	-	-	-	-	-0.21%	-0.08%
Tracking Error	-	-	-	-	0.06%	0.14%

Reference Index key features

The Bloomberg MSCI USD Corporate SRI 0-5 Years PAB Index aims to reflect the performance of the following market: - USD-denominated corporate bonds

- Investment grade bonds only Bonds with maturities between 1 month and up to but not including 5 years

- Minimum amount outstanding of USD 750mn
- Only bonds issued by companies with a MSCI ESG rating of BBB or above and a MSCI ESG Controversy score of 1 or above are included The index monitors absolute greenhouse gas ("GHG") emissions by setting an initial 50% decarbonization

- The index monitors absolute greenhouse gas ("GHG") emissions by setting an initial sub% accarbonization of absolute GHG emissions relative to the parent universe followed by an annual 7% decarbonization trajectory of absolute GHG emissions.
- Bonds issued by companies involved in the following business lines/activities are excluded: Alcohol, Tobacco, Gambling, Adult Entertainment, Genetically Modified Organisms (GMO), Nuclear Power, Civilian Firearms, and certain Military Weapons as further described in the index exclusion rules.
Additional information on the Index and the methodology concerning the Bloombergindices can be found on the website of the index administrator (https://www.bloombergindices.com/).

Key Risks

- -The value of your investment may go down as well as up and past performance does not predict future returns. Investor capital may be at risk up to a total loss.
- The Fund will use financial contracts (known as derivatives) to try to reduce the effect of currency fluctuations between the currency of its assets and the currency of the shares. This may not be effective and may prevent the Fund from benefitting from an increase in value of (or expose a Fund to the decrease in value of) a particular currency.
- Bonds are exposed to credit risk and interest rate risk. There is a risk that the bond issuer may be unable to pay interest or repay the bond principal, resulting in your investment suffering a loss. If interest rates rise, typically the value of the bond will fall, which could also affect the value of your investment.



Source: DWS, Index Provider

*Restructuring event(s): 23 February 2022 to date Index: Bloomberg MSCI USD Corporate SRI 0-5 Years PAB Index | Performance shown: ETF NAV (EUR) vs index (USD).

06 November 2018 to 23 February 2022 Index: Markit iBoxx USD Corporates 1-20 Yield Plus Index | Performance shown: ETF NAV (EUR) vs index (USD). Index performance, Tracking Error and Tracking Difference calculations were reset

on 23 February 2022.

Rollina	performance	fiaures

3/18 - 3/19	3/19 - 3/20	3/20 - 3/21	3/21 - 3/22	3/22 - 3/23	3/23 - 3/24	Since Iaunch
-	-2.31%	16.20%	-5.10%	-2.58%	2.81%	2.38%
4.84%	0.68%	17.57%	-4.25%	-0.03%	4.72%	3.70%
-	-	-	-	0.18%	4.95%	-
-	-	-	-	-0.21%	-0.23%	-
-	-	-	-	0.07%	0.08%	-
	- 4.84% - -	2.31% 4.84% 0.68% 	- -2.31% 16.20% 4.84% 0.68% 17.57% - - - - - - - - -	- -2.31% 16.20% -5.10% 4.84% 0.68% 17.57% -4.25% - - - - - - - - - - - -	- -2.31% 16.20% -5.10% -2.58% 4.84% 0.68% 17.57% -4.25% -0.03% - - - 0.18% - 0.18% - - - - 0.21% -0.21%	3/18 - 3/19 3/19 - 3/20 3/20 - 3/21 3/21 - 3/22 3/22 - 3/23 3/23 - 3/24 - - - 16.20% -5.10% -2.58% 2.81% 4.84% 0.68% 17.57% -4.25% -0.03% 4.72% - - - - 0.18% 4.95% - - - - 0.23%

Past performance does not predict future returns.

THINK ETF. THINK X.


NWS Xtrackers

This factsheet is as at 28 March 2024 unless otherwise specified.

Top 10 ETF constituents					
Security	ISIN	Weight			
DEUTSCHE GLOBAL LIQUIDITY SERI	IE00BYQNZ507	0.68%			
CVS HEALTH CORP 4.300% 2028-03-25	US126650CX62	0.43%			
CHARTER COMM OPT LLC/CAP 07/25 161175AY	US161175AY09	0.40%			
MICROSOFT CORP 06/27 594918BY	US594918BY93	0.36%			
BBG01GNJ4500 PFIZER INVESTMENT ENTERPRISES PTE. 5/28	US716973AC67	0.35%			
BBG00XY90HN7 ABBVIE INC 11/26	US00287YBV02	0.35%			
BBG00XY8ZWX7 ABBVIE INC 11/24	US00287YBZ16	0.33%			
ABBVIE INC 05/25 00287YAQ	US00287YAQ26	0.33%			
BBG0113JJ6J7 DELL INTL L L C / EM 06020 6/26	US24703TAD81	0.32%			
VISA INC 12/25 92826CAD	US92826CAD48	0.31%			
ETF Fundamentals					

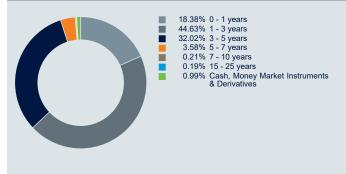
ETF Yield To Maturity	5.34%
ETF Yield To Worst	5.27%
ETF Effective Duration	2.24
ETF Modified Duration	2.27
Number of Securities in the Fund	1,199
Source: DWS, 28 March 2024	

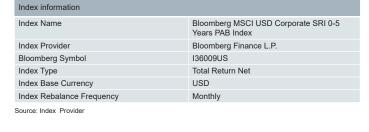
USD Corporate Bond Short Duration SRI PAB UCITS ETF
Source: DWS; Moody's
Figures may not always add up to 100 00% due to rounding



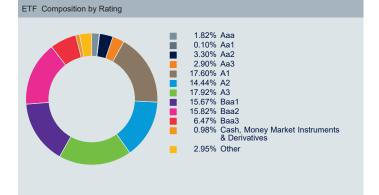


ETF Composition by Maturities





Additional share classes available					
Share Class	ISIN	Income	AuM		
1D	IE00BF8J5974	Distribution	USD 86.11 mn		



Further information on Xtrackers

DWS CH AG Xtrackers Prime Tower - Hardstrasse 201 CH-8021 Zürich

Webseite: www.etf.dws.com/en-ch/ E-Mail: Xtrackers.Switzerland@dws.com

Hotline: +41 (44) 227 3747

Additional Information

A Glossary of Terms is available at Xtrackers.com.

ETF performance is shown on NAV basis, net of fees and index replication costs. Index performance is calculated on a total return basis. The performance of currency hedged share classes may differ significantly from the performance of the index which is unhedged. Unhedged share class fees may vary from the hedged share class. On restructuring event dates, index values are re-based to match the index level of the previous index. Volatility is calculated since launch of the share class.

Disclaimer

Disclarer Pischarer The information included in this document is intended to be advertising of the aforementioned financial services / financial products, according to Art. 68 of the Financial Services Act. (FinSA). This document has been prepared without consideration of the investment needs, objectives or financial circumstances of any investor. Before making an investment needs to consider, with or without the assistance of an investment adviser, whether the investments and strategies described or provided by DWS are appropriate in light of their particular investment needs, objectives and financial circumstances. Information in this document has been obtained or denyers, when conditioning investment needs to objective and financial circumstances. Information in this document has been obtained or denyers, when conditioning investments and strategies suggested by DWS. Investments with DWS are not guaranteed. DWS does not give tax or legal advice. Investors should seek advice from their own tax very ensymmets, and sprain and yon their inter- substantial fluctuations, regulatory change, counterparty risk, possible delays in repayment and loss of income and principal invested. The value of investments can fall as well as rise and yo obly of us any point in time. Furthermore, substantial fluctuations of the jurisdiction, not previse wen over short periods of time. This document has been prepared within such jurisdiction not currently met within such jurisdiction. Persons into whose possession this document may const be applicable and sarge and the prevision and set up as open-ended investment certains. The applicable and sarge applicable investment intervises well as a state and the endegistered on the stratecerts. UCITS) in accordance with the applicable laws and regulations and set up as open-ended investment decision, investors should refer to the Risk Factors in the Prospectus and Key Information Document. Tax treatmentally is a substanted of an investors should refer to the Risk Factors in the Prospec

Index Disclaimer

"Bioomberg®" and Bioomberg MSCI USD Corporate SRI 0-5 Years PAB Index are service marks of Bioomberg Finance L.P. and its affiliates, including Bioomberg Index Services Limited ("BISL"), the administrator of the index (collectively, "Bioomberg") and have been licensed for use for certain purposes by Xtrackers (UE) pic. Bioomberg is not affiliated with Xtrackers (IE) pic, and Bioomberg does not approve, endorse, review, or recommend Xtrackers USD Corporate Bond Short Duration SRI PAB UCITS ETF. Bioomberg the timelinese, accurateness, or completeness of any data or information relating to Xtrackers USD Corporate Bond Short Duration SRI PAB UCITS ETF.

THINK ETF. THINK X.