

This factsheet is as at 28 March 2024 unless otherwise specified.

Xtrackers MSCI Europe UCITS ETF 1C

a sub fund of Xtrackers

- Direct investment in European Equities
- Provides diversified exposure to large and mid-cap equities in developed market European countries, with 85% market representation

Reference Index key features

The MSCI Total Return Net Europe Index aims to reflect the performance of the

- Large and mid-cap companies from developed European markets
- Covers approximately 85% of free-float market capitalisation
- Weighted by free-float adjusted market capitalisation
- Reviewed on a quarterly basis

Additional information on the index, selection and weighting methodology is available at www.msci.com

Fund information	
ISIN	LU0274209237
Share class currency	USD
Fund Currency	USD
Fund launch date	10 January 2007
Share class launch date	10 January 2007
Domicile	Luxembourg
Portfolio Methodology	Direct Replication
Sub-Portfolio Manager	DWS Investments UK Ltd
Investment Manager	DWS Investment GmbH
Custodian	State Street Bank International GmbH, Luxembourg Branch
All-in fee ¹	0.12% p.a.
Income treatment	Capitalising
NAV per Share	USD 95.55
Total Fund Assets	USD 4.69 Billion
Total Shares Outstanding	45.50 Million
Annual security lending return ²	0.0205%

- Please see additional information / glossary.
 2 Based on annual revenue from securities lending divided by average fund AuM over the past year or since the fund started securities lending (if less than one year ago)

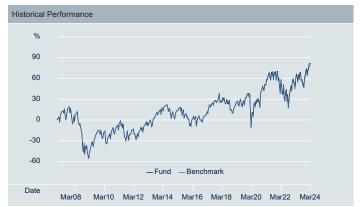
Key Risks

- -The value of your investment may go down as well as up and past performance does not predict future returns. Investor capital may be at risk up to a total loss.
- The Fund is exposed to the currency markets which may be highly volatile. Large price swings can occur in such markets within very short periods and may result in your investment suffering a loss.
- The value of an investment in shares will depend on a number of factors including, but not limited to, market and economic conditions, sector, geographical region and political events.
- The Fund is exposed to market movements in a single country or region which may be adversely affected by political or economic developments, government action or natural events that do not affect a fund investing in broader markets.

Listing and trading information						
Exchange	Bloomberg Ticker	Reuters RIC	Trading Currency			
Xetra	XMEU GY	XMEU.DE	EUR			
SIX Swiss Exchange	XMEU SW	XMEU.S	CHF			
Stuttgart Stock Exchange	XMEU GS	XMEU.SG	EUR			
London Stock Exchange	XMEU LN	XMEU.L	GBp			
London Stock Exchange	XMED LN	XMED.L	USD			
Italian Stock Exchange	XMEU IM	XMEU.MI	EUR			

Cumulative performance figures							
	1 Month	3 Months	6 Months	1 Year	3 Years	Annualised Volatility	
Share Class	3.78%	5.27%	16.92%	14.39%	20.62%	22.29%	
Index	3.74%	5.23%	16.86%	14.11%	19.74%	21.85%	
Tracking Difference	0.04%	0.04%	0.06%	0.28%	0.88%	-	
Tracking Error	0.06%	0.05%	0.04%	0.06%	0.06%	-	

Calendar year performance figures						
	2019	2020	2021	2022	2023	YTD
Share Class	24.41%	5.51%	16.58%	-14.85%	20.18%	5.27%
Index	24.26%	5.38%	16.30%	-15.06%	19.89%	5.23%
Tracking Difference	0.15%	0.12%	0.28%	0.20%	0.29%	0.04%
Tracking Error	0.05%	0.21%	0.07%	0.05%	0.05%	0.05%



Source: DWS, Index Provider

Tracking Error and Tracking Difference calculations were reset on 24 February 2014 as a consequence to a change in replication methodology (Switch from Synthetic to Direct replication).

Rolling performance figures											
	3/14 - 3/15	3/15 - 3/16	3/16 - 3/17	3/17 - 3/18	3/18 - 3/19	3/19 - 3/20	3/20 - 3/21	3/21 - 3/22	3/22 - 3/23	3/23 - 3/24	Since launch
Share Class	-4.94%	-8.44%	9.87%	14.58%	-3.61%	-15.42%	45.19%	3.76%	1.63%	14.39%	3.69%
Index	-4.94%	-8.44%	9.76%	14.49%	-3.72%	-15.50%	44.95%	3.51%	1.38%	14.11%	3.61%
Tracking Difference	0.00%	-0.00%	0.11%	0.09%	0.11%	0.08%	0.24%	0.25%	0.25%	0.28%	-
Tracking Error	0.12%	0.07%	0.06%	0.05%	0.06%	0.06%	0.21%	0.07%	0.05%	0.06%	-

Past performance does not predict future returns.



This factsheet is as at 28 March 2024 unless otherwise specified.

Top 10 ETF constituents		
Issuer	ISIN	Weight
NOVO-NORDISK ORD	DK0062498333	3.77%
ASML HOLDING ORD	NL0010273215	3.51%
NESTLE SA ORD	CH0038863350	2.57%
LVMH MOET HENNESSY LOUIS VUITT	FR0000121014	2.25%
SHELL PLC ORD	GB00BP6MXD84	1.95%
ASTRAZENECA ORD	GB0009895292	1.89%
SAP SE ORD	DE0007164600	1.84%
NOVARTIS ORD	CH0012005267	1.80%
ROCHE ORD	CH0012032048	1.62%
HSBC HOLDINGS ORD	GB0005405286	1.36%

ETF Fundamentals	
ETF PE Ratio (Forward)	12.38
ETF PE Ratio (Trailing)	14.45
Number of Securities in the Fund	425

Source: DWS, 28 March 2024

Index information	
Index Name	MSCI Total Return Net Europe Index
Index Provider	MSCI INC.
Bloomberg Symbol	NDDUE15
Index Type	Total Return Net
Index Base Currency	USD
Number of Index constituents	421
Index Rebalance Frequency	Quarterly

Source: Index Provider

Additional share classes available						
Share Class	ISIN	Currency Hedged	Income	AuM		
2C - USD Hedged	LU1184092051	USD	Capitalising	USD 200.19 mn		

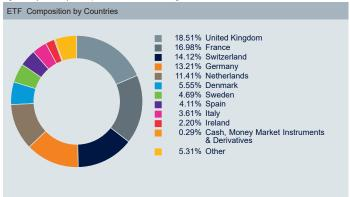
Further information on Xtrackers

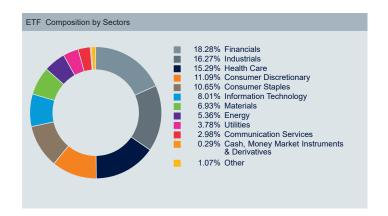
DWS CH AG **Xtrackers** Prime Tower - Hardstrasse 201 CH-8021 Zürich

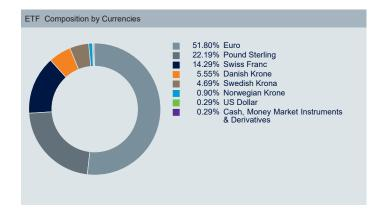
Hotline: +41 (44) 227 3747 Webseite: www.etf.dws.com/en-ch/ E-Mail: Xtrackers.Switzerland@dws.com

MSCI Europe UCITS ETF

Source: DWS
Figures may not always add up to 100.00% due to rounding







Additional Information

A Glossary of Terms is available at Xtrackers.com.

ETF performance is shown on NAV basis, net of fees and index replication costs. Index performance is calculated on a total return basis. Volatility is calculated since launch of the share class.

Disclaimer

The information included in this document is intended to be advertising of the aforementioned financial services / financial products, according to Art. 68 of the Financial Services Act (FinSA). This document has been prepared without consideration of the investment needs, objectives or financial circumstances of any investor. Before making an investment decision, investors need to consider, with or without the assistance of an investment adviser, whether the investments and strategies described or provided by DWS are appropriate in light of their particular investment needs, objectives and financial circumstances. Information in this document has been obtained or derived from sources believed to be reliable and current. However, accuracy or completeness of the sources cannot be guaranteed. DWS does not give tax or legal advice. Investors should seek advice from their own tax experts and lawyers, when considering investments and strategies suggested by DWS. Investments with 50 are not guaranteed. DWS are not guaranteed. Unless notified to the contrary in a particular case, investment instruments are not insured by the Federal Deposit Insurance Corporation ("FDIC") or any other governmental entity, and are not guaranteed by obligations of DWS or its affiliates.

Investments are subject to various risks, including market fluctuations, regulatory change, counterparty risk, possible delays in repayment and loss of income and principal invested. The value of investments are possible oven over short periods of time. This document is a rise and you may not recover the amount originally invested at any point in time. Furthermore, substantial fluctuations of the value of the investment are possible even over short periods of time. This document is not directed to, or intended for distribution to or use by, any person or entity who is a citizen or resident of or located in any locality, state, country or other jurisdiction, including the United States, where such distribution, publication, availability or use

Any investment decision in relation to a fund should be based solely on the latest version of the prospectus, the audited annual and, if more recent, un-audited semi-annual reports and the Key Information Document (KID Any investment decision in relation to a fund should be abset solerly on the latest version of the prospectus, in the adulted annual and, in Indicated we demind in a finite recent, in relation to a fund should be a considered from the registered office of the Swiss Representative at DWS CH AG, Hardstrasses 201, CH-8005 Zurich or on https://ett.dws.com/en-ch/ in English and https://ett.dws.com/de-ch/ in German. In respect of the united office of the Polace of performance is the registered office of the Representative or at the registered office of the Representative at DWS CH AG, Hardstrasses 201, CH-8005 Zurich or on https://ett.dws.com/en-ch/ in English and https://ett.dws.com/de-ch/ in German. In respect of the united office of the Representative of the place of performance is the registered office of the Representative or at the re

Index Disclaimer

The funds or securities referred to herein are not sponsored, endorsed, or promoted by MSCI, and MSCI bears no liability with respect to any such funds or securities or any index on which such funds or securities are based. The Prospectus of Xtrackers MSCI Europe UCITS ETF contains a more detailed description of the limited relationship MSCI has with Xtrackers and any related funds.