

This factsheet is as at 28 March 2024 unless otherwise specified.

Xtrackers MSCI Global SDGs UCITS ETF 1C

a sub fund of Xtrackers (IE) Plc

At a Glance

- Provides diversified exposure to global equities
- Provides exposure to companies associated with positive contribution to the 17 Sustainable Development Goals of the United Nations 2030 Agenda for Sustainable Development

Fund information	
ISIN	IE000PSF3A70
Share class currency	USD
Fund Currency	USD
Fund launch date	18 January 2023
Domicile	Ireland
Portfolio Methodology	Direct Replication
Sub-Portfolio Manager	DWS Investments UK Ltd
Investment Manager	DWS Investment GmbH
Custodian	State Street Custodial Services (Ireland) Limited
All-in fee ¹	0.35% p.a.
Income treatment	Capitalising
NAV per Share	USD 30.28
Total Fund Assets	USD 14.91 Million
Total Shares Outstanding	492,400.00

¹ Please see additional information / glossary.

Reference Index key features

The MSCI ACWI IMI SDG Impact Select Index aims to reflect the performance of the following market:

- Large, medium, and small-capitalisation companies across developed and emerging markets
- —Companies associated with a positive contribution to the 17 Sustainable Development Goals (SDGs) of the United Nations 2030 Agenda for Sustainable Development and which meet certain ESG criteria
- To be eligible for inclusion securities must meet a certain revenue threshold from business activities associated with the SDGs and must meet a certain GICS sector threshold to be included
- Reviewed semi-annually and rebalanced at least quarterly

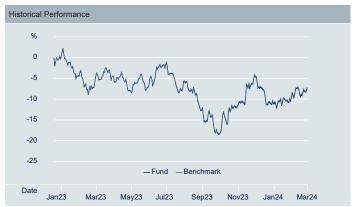
Additional information on the index, selection and weighting methodology is available at https://www.msci.com/ and United Nations 2030 Agenda on: https://sdgs.un.org/.

Kev Risks

- —The value of your investment may go down as well as up and past performance does not predict future returns. Investor capital may be at risk up to a total loss.
- The Fund is exposed to the currency markets which may be highly volatile. Large price swings can occur in such markets within very short periods and may result in your investment suffering a loss.
- —The Fund is exposed to less economically developed economies (known as emerging markets) which involve greater risks than well developed economies. Political unrest and economic downturn may be more likely and will affect the value of your investment.
- The value of an investment in shares will depend on a number of factors including, but not limited to, market and economic conditions, sector, geographical region and political events
- —The Fund invests in small and mid-capitalisation companies, which potentially involves greater risks compared to investing in large capitalisation companies. The shares may have less liquidity and could experience more price swings (or volatility) which could adversely affect the value of your investment.

Listing and trading information			
Exchange	Bloomberg Ticker	Reuters RIC	Trading Currency
Xetra	XDGI GY	XDGI.DE	EUR
SIX Swiss Exchange	XDGI SW	XDGI.S	CHF
London Stock Exchange	SDGX LN	SDGX.L	GBP
London Stock Exchange	XDGI LN	XDGI.L	USD
Italian Stock Exchange	XDGI IM	XDGI.MI	EUR

Cumulative performance figures					
	1 Month	3 Months	6 Months	1 Year	Annualised Volatility
Share Class	2.48%	-2.93%	5.23%	-3.97%	13.74%
Index	2.47%	-2.91%	5.33%	-3.74%	13.54%
Tracking Difference	0.02%	-0.02%	-0.09%	-0.23%	-
Tracking Error	0.09%	0.06%	0.05%	0.04%	-



Source: DWS. Index Provider

Rolling performance figures		
	3/23 - 3/24	Since launch
Share Class	-3.97%	-6.35%
Index	-3.74%	-6.13%
Tracking Difference	-0.23%	-0.21%
Tracking Error	0.04%	0.05%

Past performance does not predict future returns.



This factsheet is as at 28 March 2024 unless otherwise specified.

Top 10 ETF constituents		
Issuer	ISIN	Weight
DIGITAL REALTY REIT	US2538681030	4.65%
NOVO-NORDISK ORD	DK0062498333	4.52%
KIMBERLY CLARK ORD	US4943681035	4.10%
BRISTOL-MYERS SQUIBB ORD	US1101221083	3.72%
VERTEX PHARMACEUTICALS ORD	US92532F1003	3.71%
VESTAS WIND SYSTEMS ORD	DK0061539921	3.22%
Vonovia SE	DE000A1ML7J1	2.41%
BYD LTD H	CNE100000296	2.21%
LI AUTO CLASS A INC	KYG5479M1050	1.99%
FIRST SOLAR ORD	US3364331070	1.96%

ETF Fundamentals	
ETF PE Ratio (Forward)	19.78
ETF PE Ratio (Trailing)	22.91
Number of Securities in the Fund	303

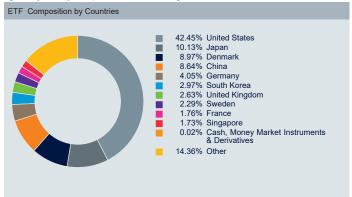
Source: DWS, 28 March 2024

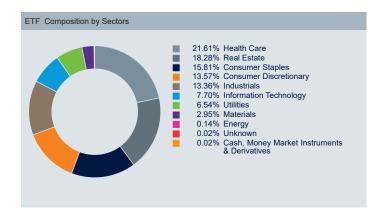
Index information	
Index Name	MSCI ACWI IMI SDG Impact Select Index
Index Provider	MSCI INC.
Bloomberg Symbol	NU747934
Index Type	Total Return Net
Index Base Currency	USD
Number of Index constituents	278
Index Rebalance Frequency	Quarterly

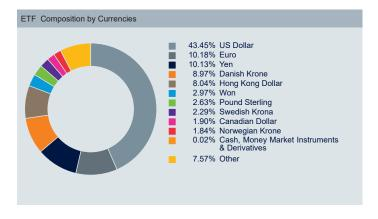
Source: Index Provider

MSCI Global SDGs UCITS ETF

Source: DWS Figures may not always add up to 100.00% due to rounding







Further information on Xtrackers

DWS CH AG **Xtrackers** Prime Tower - Hardstrasse 201 CH-8021 Zürich

Hotline: +41 (44) 227 3747 Webseite: www.etf.dws.com/en-ch/ E-Mail: Xtrackers.Switzerland@dws.com

Additional Information

A Glossary of Terms is available at Xtrackers.com.

ETF performance is shown on NAV basis, net of fees and index replication costs. Index performance is calculated on a total return basis. Volatility is calculated since launch of the share class.

Disclaimer

The information included in this document is intended to be advertising of the aforementioned financial services / financial products, according to Art. 68 of the Financial Services Act (FinSA). This document has been prepared without consideration of the investment needs, objectives or financial circumstances of any investors. Before making an investment decision, investors need to consider, with or without the assistance of an investment adviser, whether the investments and strategies described or provided by DWS are appropriate in light of their particular investment needs, objectives and financial circumstances. Information in this document has been obtained or derived from sources believed to be reliable and current. However, accuracy or completeness of the sources cannot be guaranteed. DWS does not give tax or legal advice. Investors should seek advice from their own tax experts and lawyers, when considering investments and strategies suggested by DWS. Investments with 50 are not guaranteed. DWS are not guaranteed. Unless notified to the contrary in a particular case, investment instruments are not insured by the Federal Deposit Insurance Corporation ("FDIC") or any other governmental entity, and are not guaranteed by obligations of DWS or its affiliates.

Investments are subject to various risks, including market fluctuations, regulatory change, counterparty risk, possible delays in repayment and loss of income and principal invested. The value of investments are possible oven over short periods of time. This document is not directed to, or intended for distribution to or use by, any person or entity who is a citizen or resident of or located in any locality, state, country or other jurisdiction, including the United States, where such distribution, publication, availability or use would be contrary to law or regulation or which would subject DWS to any registration or licensing requirement within such jurisdiction not currently met within such jurisdiction. Persons into whose possession this

Any investment decision in relation to a fund should be based solely on the latest version of the prospectus, the audited annual and, if more recent, un-audited semi-annual reports and the Key Information Document (KID Any investment decision in relation to a fund should be abset solerly on the latest version of the prospectus, including and in investment and in investment to a construct ("BiB")), all of which are available in English upon request to DWS Investment S.A., 2, Boulevard Konrad Adenauer, L-1115 Luxembourg or on www.Xtrackers.com. Investors can also request these documents from the registered office of the Swiss Representative at DWS CH AG, Hardstrasses 201, CH-8005 Zurich or on https://ett.dws.com/en-ch/ in English and https://ett.dws.com/de-ch/ in German. In respect of the unit officered in Switzerland, the place of performance is the registered office of the Representative or at the regi

Index Disclaimer

The funds or securities referred to herein are not sponsored, endorsed, or promoted by MSCI, and MSCI bears no liability with respect to any such funds or securities or any index on which such funds or securities are based. The Prospectus of Xtrackers MSCI Global SDGs UCITS ETF contains a more detailed description of the limited relationship MSCI has with Xtrackers and any related funds.