

This factsheet is as at 28 March 2024 unless otherwise specified.

# Xtrackers Artificial Intelligence & Big Data UCITS ETF 1C a sub fund of Xtrackers (IE) PIc

- Provides diversified exposure to global equities
- Provides diversified exposure to up to 100 stocks which have exposure to themes linked amongst others to AI, Big Data and Cyber Security from global developed and
- Theme specific exposure based on patent data
- ESG screened criteria applied

Fund information	
ISIN	IE00BGV5VN51
Share class currency	USD
Fund Currency	USD
Fund launch date	29 January 2019
Domicile	Ireland
Portfolio Methodology	Direct Replication
Sub-Portfolio Manager	DWS Investments UK Ltd
Investment Manager	DWS Investment GmbH
Custodian	State Street Custodial Services (Ireland) Limited
All-in fee <sup>1</sup>	0.35% p.a.
Income treatment	Capitalising
NAV per Share	USD 124.92
Total Fund Assets	USD 2.91 Billion
Total Shares Outstanding	23.27 Million
Annual security lending return <sup>2</sup>	0.0000%

# Reference Index key features

The Nasdaq Global Artificial Intelligence and Big Data Total Net Return Index aims to reflect the performance of the following market:

- Large, mid and small-cap companies from global developed and emerging markets that have material exposure to themes related to among other AI, big data and cyber security that meet certain ESG Criteria
- Up to 100 companies are selected for inclusion
- Individual securities are capped at 4.5% and the index follows a market capitalization weighting methodology
- Reviewed on a semiannual basis

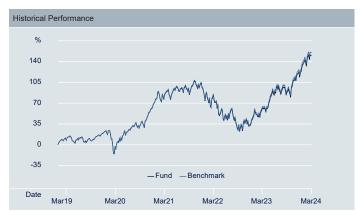
Additional information on the index, selection and weighting methodology is available at www.indexes.nasdagomx.com

- -The value of your investment may go down as well as up and past performance does not predict future returns. Investor capital may be at risk up to a total loss.
- The Fund is exposed to the currency markets which may be highly volatile. Large price swings can occur in such markets within very short periods and may result in your investment suffering a loss.
- The Fund is exposed to less economically developed economies (known as emerging markets) which involve greater risks than well developed economies. Political unrest and economic downturn may be more likely and will affect the value of your investment.
- The value of an investment in shares will depend on a number of factors including, but not limited to, market and economic conditions, sector, geographical region
- The Fund has a focus on a single or narrow range of industry, sector or types of companies and performance may not reflect a rise in broader markets
- The Fund invests in small and mid-capitalisation companies, which potentially involves greater risks compared to investing in large capitalisation companies. The shares may have less liquidity and could experience more price swings (or volatility) which could adversely affect the value of your investment.

Listing and trading information			
Exchange	Bloomberg Ticker	Reuters RIC	Trading Currency
Xetra	XAIX GY	XAIX.DE	EUR
SIX Swiss Exchange	XAIX SW	XAIX.S	USD
Italian Stock Exchange	XAIX IM	XAIX.MI	EUR

Cumulative performance figures							
	1 Month	3 Months	6 Months	1 Year	3 Years	Annualised Volatility	
Share Class	2.79%	13.19%	33.99%	54.34%	38.50%	22.13%	
Index	2.81%	13.25%	34.11%	54.63%	40.34%	21.77%	
Tracking Difference	-0.03%	-0.06%	-0.12%	-0.28%	-1.85%	-	
Tracking Error	0.02%	0.04%	0.04%	0.05%	0.70%	-	

Calendar year performance figures					
	2020	2021	2022	2023	YTD
Share Class	37.54%	24.04%	-34.75%	67.52%	13.19%
Index	37.79%	24.44%	-34.21%	67.99%	13.25%
Tracking Difference	-0.25%	-0.40%	-0.54%	-0.47%	-0.06%
Tracking Error	0.21%	0.12%	1.21%	0.06%	0.04%



Source: DWS, Index Provider

Rolling performance figures						
	3/19 - 3/20	3/20 - 3/21	3/21 - 3/22	3/22 - 3/23	3/23 - 3/24	Since launch
Share Class	-11.86%	87.42%	-0.86%	-9.49%	54.34%	19.46%
Index	-11.69%	88.00%	-0.30%	-8.96%	54.63%	19.89%
Tracking Difference	-0.17%	-0.57%	-0.56%	-0.52%	-0.28%	-0.92%
Tracking Error	0.21%	0.09%	0.30%	1.18%	0.05%	0.54%

Past performance does not predict future returns.

Please see additional information / glossary.
Based on annual revenue from securities lending divided by average fund AuM over the past year or since the fund started securities lending (fless than one year ago)



This factsheet is as at 28 March 2024 unless otherwise specified.

Top 10 ETF constituents				
Issuer	ISIN	Weight		
NVIDIA ORD	US67066G1040	7.28%		
META PLATFORMS ORD A	US30303M1027	5.47%		
AMAZON.COM INC ORD	US0231351067	4.73%		
SALESFORCE INC ORD	US79466L3024	4.51%		
MICROSOFT-T ORD	US5949181045	4.46%		
ALPHABET INC-CL A ORD	US02079K3059	4.31%		
SAMSUNG ELECTRONICS LTD	KR7005930003	3.93%		
ADVANCED MICRO DEVICES ORD	US0079031078	3.88%		
BK OF AMERICA CO ORD	US0605051046	3.82%		
SAP SE ORD	DE0007164600	3.56%		

ETF Fundamentals	
ETF PE Ratio (Forward)	23.18
ETF PE Ratio (Trailing)	32.51
Number of Securities in the Fund	97

Source: DWS, 28 March 2024

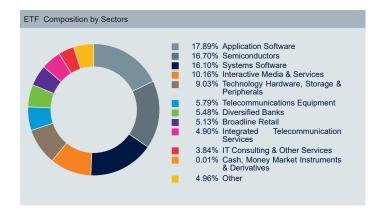
Index information	
Index Name	Nasdaq Global Artificial Intelligence and Big Data Total Net Return Index
Index Provider	Nasdaq, Inc
Bloomberg Symbol	NYGBIGN
Index Type	Total Return Net
Index Base Currency	USD
Number of Index constituents	88
Index Rebalance Frequency	Semi-annually

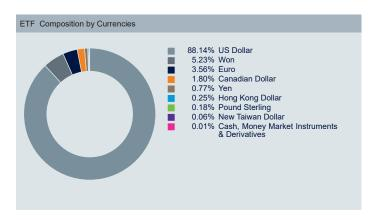
Source: Index Provider

# Artificial Intelligence & Big Data UCITS ETF

Source: DWS Figures may not always add up to 100.00% due to rounding







## **Further information on Xtrackers**

DWS CH AG **Xtrackers** Prime Tower - Hardstrasse 201 CH-8021 Zürich

Hotline: +41 (44) 227 3747 Webseite: www.etf.dws.com/en-ch/ E-Mail: Xtrackers.Switzerland@dws.com

# **Additional Information**

A Glossary of Terms is available at Xtrackers.com.

ETF performance is shown on NAV basis, net of fees and index replication costs. Index performance is calculated on a total return basis. Volatility is calculated since launch of the share class.

## Disclaimer

Disclaimer

The information included in this document is intended to be advertising of the aforementioned financial services / financial products, according to Art. 68 of the Financial Services Act (FinSA). This document has been prepared without consideration of the investment needs, objectives or financial circumstances of any investors. Before making an investment decision, investors need to consider, with or without the assistance of an investment adviser, whether the investments and strategies described or provided by DWS are appropriate in light of their particular investment needs, objectives and financial circumstances. Information in this document has been obtained or derived from sources believed to be reliable and current. However, accuracy or completeness of the sources cannot be guaranteed. DWS does not give tax or legal advice. Investors should seek advice from their own tax experts and lawyers, when considering investments and strategies suggested by DWS. Investments with 50 are not guaranteed. DWS are not guaranteed. Unless notified to the contrary in a particular case, investment instruments are not insured by the Federal Deposit Insurance Corporation ("FDIC") or any other governmental entity, and are not guaranteed by obligations of DWS or its affiliates.

Investments are subject to various risks, including market fluctuations, regulatory change, counterparty risk, possible delays in repayment and loss of income and principal invested. The value of investments are possible oven over short periods of time. This document is not directed to, or intended for distribution to or use by, any person or entity who is a citizen or resident of or located in any locality, state, country or other jurisdiction, including the United States, where such distribution, publication, availability or use would be contrary to law or regulation or which would subject DWS to any registration or licensing requirement within such jurisdiction not currently met within such jurisdiction. Persons into whose possession this

Any investment decision in relation to a fund should be based solely on the latest version of the prospectus, the audited annual and, if more recent, un-audited semi-annual reports and the Key Information Document (KID Any investment decision in relation to a fund should be abset solerly on the latest version of the prospectus, including and in investment and in investment to a construct ("BiB")), all of which are available in English upon request to DWS Investment S.A., 2, Boulevard Konrad Adenauer, L-1115 Luxembourg or on www.Xtrackers.com. Investors can also request these documents from the registered office of the Swiss Representative at DWS CH AG, Hardstrasses 201, CH-8005 Zurich or on https://ett.dws.com/en-ch/ in English and https://ett.dws.com/de-ch/ in German. In respect of the united office of the Representative of the place of performance is the registered office of the Representative or at the registered office of the Representative or at

## Index Disclaimer

Nasdaq®, Nasdaq Yewno, are registered trademarks of Nasdaq, Inc. (which with its affiliates is referred to as the "Corporations") and are licensed for use by DWS. The Product(s) have not been passed on by the Corporations as to their legality or suitability. The Product(s) are not issued, endorsed, sold, or promoted by the Corporations. [b]The Corporations make no warranties and bear no liability with respect to the product(s).[/b]