WS **Xtrackers**

This factsheet is as at 28 March 2024 unless otherwise specified.

Xtrackers S&P Europe ex UK UCITS ETF 1D a sub fund of Xtrackers (IE) PIc

- At a Glance
- Direct investment in European equities ex UK
- Provides diversified exposure to the European stock market, ex UK

Reference Index key features

The S&P Europe Ex-U.K. LargeMidCap (EUR) Index aims to reflect the performance of the following market:

- Large and mid-cap constituents of the European markets, excluding the UK
- Covers approximately 85% of free-float market capitalisation
- Weighted by free-float adjusted market capitalisation

- Reviewed on a annual basis with a potential stock adding in March, June, September and December

Additional information on the index, selection and weighting methodology is available at www.us.spindices.com

Key Risks

- -The value of your investment may go down as well as up and past performance does not predict future returns. Investor capital may be at risk up to a total loss.
- The value of an investment in shares will depend on a number of factors including, but not limited to, market and economic conditions, sector, geographical region and political events.
- The Fund is exposed to market movements in a single country or region which may be adversely affected by political or economic developments, government action or natural events that do not affect a fund investing in broader markets.

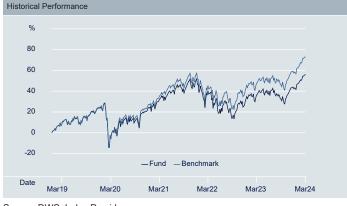
Fund information	
ISIN	IE00BGV5VM45
Share class currency	EUR
Fund Currency	EUR
Fund launch date	14 January 2019
Domicile	Ireland
Portfolio Methodology	Direct Replication
Sub-Portfolio Manager	DWS Investments UK Ltd
Investment Manager	DWS Investment GmbH
Custodian	State Street Custodial Services (Ireland) Limited
All-in fee1	0.09% p.a.
Income treatment	Distribution
NAV per Share	EUR 72.02
Total Fund Assets	EUR 478.75 Million
Total Shares Outstanding	6.65 Million
Annual security lending return ²	0.0173%

¹ Please see additional information / glossary.
 ² Based on annual revenue from securities lending divided by average fund AuM over the past year or since the fund started securities lending (if less than one year ago)

Listing and trading information					
Exchange	Bloomberg Ticker	Reuters RIC	Trading Currency		
London Stock Exchange	XUEK LN	XUEK.L	GBp		
BX Berne eXchange	XUEK BW	XUEK.BN	EUR		
Xetra	XUEK GY	XUEK.DE	EUR		

Cumulative performance figures							
	1 Month	3 Months	6 Months	1 Year	3 Years	Annualised Volatility	
Share Class	3.72%	8.77%	17.50%	17.04%	30.27%	17.41%	
Index	3.67%	8.68%	17.37%	16.52%	28.79%	17.13%	
Tracking Difference	0.05%	0.09%	0.13%	0.52%	1.48%	-	
Tracking Error	0.07%	0.06%	0.05%	0.08%	0.07%	-	

	2020	2021	2022	2023	YTD
Share Class	2.36%	25.28%	-12.94%	18.42%	8.77%
Index	2.02%	24.91%	-13.28%	17.92%	8.68%
Tracking Difference	0.33%	0.37%	0.34%	0.50%	0.09%
Tracking Error	0.09%	0.06%	0.08%	0.08%	0.06%



Source: DWS, Index Provider

Rolling performance figures						
	3/19 - 3/20	3/20 - 3/21	3/21 - 3/22	3/22 - 3/23	3/23 - 3/24	Since Iaunch
Share Class	-10.48%	39.52%	6.75%	4.27%	17.04%	11.74%
Index	-10.83%	39.05%	6.43%	3.86%	16.52%	11.33%
Tracking Difference	0.35%	0.47%	0.32%	0.41%	0.52%	0.66%
Tracking Error	0.07%	0.09%	0.06%	0.08%	0.08%	0.08%

Past performance does not predict future returns.

THINK ETF. THINK X.

NWS Xtrackers

This factsheet is as at 28 March 2024 unless otherwise specified.

Top 10 ETF constituents						
Issuer		ISIN	Weight			
NOVO-NORDISK ORD		DK0062498333	4.83%			
ASML HOLDING ORD	ASML HOLDING ORD					
NESTLE SA ORD	CH0038863350	3.33%				
LVMH MOET HENNESSY LOUIS VUITT	FR0000121014	2.75%				
NOVARTIS ORD	CH0012005267	2.36%				
SAP SE ORD		DE0007164600	2.33%			
ROCHE ORD	CH0012032048	2.10%				
TOTALENERGIES SE ORD	FR0000120271	1.80%				
SIEMENS ORD		DE0007236101	1.69%			
SCHNEIDER ELECTRIC SE		FR0000121972	1.43%			
ETF Fundamentals						
ETF PE Ratio (Forward)	13.28					
ETF PE Ratio (Trailing)	14.83					
Number of Securities in the Fund	349					

Index

FUR

345 Quarterly

SPEXUKEN

Total Return Net

Source: DWS, 28 March 2024

Index information

Index Name

Index Type Index Base Currency

Index Provider

Bloomberg Symbol

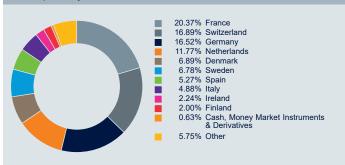
Number of Index constituents

Index Rebalance Frequency Source: Index Provider

S&P Europe ex UK UCITS ETF

Source: DWS Figures may not always add up to 100.00% due to rounding

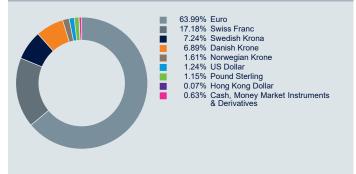
ETF Composition by Countries



ETF Composition by Sectors



ETF Composition by Currencies



Further information on Xtrackers

DWS CH AG **Xtrackers** Prime Tower - Hardstrasse 201 CH-8021 Zürich

Hotline: +41 (44) 227 3747 Webseite: www.etf.dws.com/en-ch/ E-Mail: Xtrackers.Switzerland@dws.com

S&P Europe Ex-U.K. LargeMidCap (EUR)

S&P Dow Jones Indices LLC

Additional Information

A Glossary of Terms is available at Xtrackers.com.

ETF performance is shown on NAV basis, net of fees and index replication costs. ETF performance includes reinvested dividends. Index performance is calculated on a total return basis. Volatility is calculated since launch of the share class.

Disclaimer

Disclaimer
The information included in this document is intended to be advertising of the aforementioned financial services / financial products, according to Art. 68 of the Financial Services Act (FinSA). This document has been prepared without consideration of the investment and strategies described or provided by DWS are appropriate in light of their particular investment decision, investors need to consider, with or without the assistance of an investment adviser, from sources believed to be reliable and current. However, accuracy or completeness of the sources cannot be guaranteed. DWS does not give tax or legal advice. Investors should seek advice from their own tax experts and lawyers, when considering investments and strategies suggested by DWS. Investments with DWS are not guaranteed. Unless specified. Unless notified to the contrary in a particular case, investment instruments are not insured by the Federal Deposit Insurance Corporation ("FDIC") or any other governmental entity, and are not guaranteed uses specified. Unless notified to the contrary in a particular case, investment is not directed to or intended for distribution or which would subject DWS to any regulatory change, counterparty risk, possible delays in repayment and loss of income and principal invested. The value of investments are possible even over short periods of time. This document is not directed to or intended for distribution or which would subject DWS to any registration or licensing requirement within such jurisdiction, including the United States, where such distribution, publication, availability or any ear required to inform themselves of, and to observe, such restrictions. The present information may not recover the amount organity invested. The applicable laws are equired to inform themselves of, and to observe, such restrictions. The present information may not recover the amount organity invested at any ergistration or licensing requirement within such jurisdiction, including the United States, where such distribution,

Any investment decision in relation to a fund should be based solely on the latest version of the prospectus, the audited annual and, if more recent, un-audited semi-annual reports and the Key Information Document (KID Any investment decision in relation to a fund should be based solery on the fates version of the prospects, the addited and and, if more recent, unreadited semi-anitidat reports and the Rey information bounder (ND) or Basisification of the prospects, the addited and and, if more recent, unreadited semi-anitidat reports and the Rey information bounder (ND) or Basisification or Basis and B

Index Disclaimer

The Index is a product of S&P Dow Jones Indices LLC or its affiliates ("S&P DJI"). Standard & Poor's®, S&P® and Dow Jones® are registered trademarks of S&P DJI and have been licensed for use by the Fund. The Fund is not sponsored, endorsed, sold or promoted by S&P DJI. S&P DJI does not make any representation regarding the advisability of investing in the Fund nor do they have any liability for errors, omissions or interruptions in the Index.

THINK ETF. THINK X.