

This factsheet is as at 28 March 2024 unless otherwise specified.

Xtrackers DAX ESG Screened UCITS ETF 1D

a sub fund of Xtrackers

- Direct investment in German equities
- Provides diversified exposure to large capitalisation German stocks
- ESG Screened Methodology

Fund information	
ISIN	LU0838782315
Share class currency	EUR
Fund Currency	EUR
Fund launch date	28 November 2012
Share class launch date	28 November 2012
Domicile	Luxembourg
Portfolio Methodology	Direct Replication
Sub-Portfolio Manager	DWS Investments UK Ltd
Investment Manager	DWS Investment GmbH
Custodian	State Street Bank International GmbH, Luxembourg Branch
All-in fee¹	0.09% p.a.
Income treatment	Distribution
NAV per Share	EUR 126.67
Total Fund Assets	EUR 370.26 Million
Total Shares Outstanding	2.81 Million
Annual security lending return ²	0.0016%

Reference Index key features

The DAX ESG Screened Index aims to reflect the performance of the following market: German large capitalisation companies listed in EUR on the Frankfurt Stock Exchange

 weighted by free-float adjusted market capitalisation
 Securities issued by entities failing to meet the following ESG standards, amongst others, are excluded: (i) are assigned an ISS ESG Rating of D- or below, (ii) are identified as 'Red' by ISS ESG in their Norms Based Screening, (iii) have any involvement in controversial weapons, (iv) breach certain revenue thresholds in business activities, including, but not limited to, tobacco, thermal coal mining, oil sands, nuclear power, civilian firearms, and military equipment, and (v) have missing ESG data – Quarterly index review, largest component is capped at 15 %

Additional information on the index, selection and weighting methodology is available at www.dax-indices.com

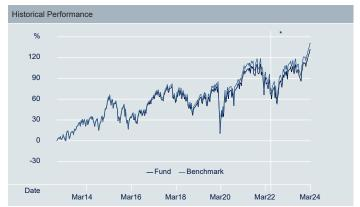
Key Risks

- -The value of your investment may go down as well as up and past performance does not predict future returns. Investor capital may be at risk up to a total loss.
- The value of an investment in shares will depend on a number of factors including, but not limited to, market and economic conditions, sector, geographical region and political events.
- The Fund is exposed to market movements in a single country or region which may be adversely affected by political or economic developments, government action or natural events that do not affect a fund investing in broader markets.

Listing and trading information			
Exchange	Bloomberg Ticker	Reuters RIC	Trading Currency
Xetra	XDDX GY	XDDX.DE	EUR
BX Berne eXchange	XDDX BW	XDDX.BN	CHF
London Stock Exchange	XDDX LN	XDDX.L	GBp

Cumulative performance figures						
	1 Month	3 Months	6 Months	1 Year	3 Years	Annualised Volatility
Share Class	3.88%	9.10%	18.15%	16.01%	18.68%	19.05%
Index	3.89%	9.09%	18.15%	15.65%	-	18.95%
Tracking Difference	-0.01%	0.02%	-0.00%	0.36%	-	-
Tracking Error	0.01%	0.07%	0.05%	0.13%	-	-

Calendar year performance figures						
	2019	2020	2021	2022	2023	YTD
Share Class	24.85%	3.01%	15.33%	-13.78%	19.60%	9.10%
Index	-	-	-	-	19.23%	9.09%
Tracking Difference	-	-	-	-	0.36%	0.02%
Tracking Error	-	-	-	-	0.13%	0.07%



Source: DWS, Index Provider

*Restructuring event(s): 20 June 2022 to date Index: DAX ESG Screened Index | Performance shown: ETF NAV (EUR) vs index (EUR).

28 November 2012 to 20 June 2022 Index: DAX® Index | Performance shown: ETF NAV (EUR) vs index (EUR).

Index performance, Tracking Error and Tracking Difference calculations were reset on 20 June 2022.

Rolling performance figures											
	3/14 - 3/15	3/15 - 3/16	3/16 - 3/17	3/17 - 3/18	3/18 - 3/19	3/19 - 3/20	3/20 - 3/21	3/21 - 3/22	3/22 - 3/23	3/23 - 3/24	Since launch
Share Class	24.83%	-16.98%	22.88%	-2.13%	-5.19%	-14.20%	50.27%	-4.33%	6.94%	16.01%	7.81%
Index	-	-	-	-	-	-	-	-	-	15.65%	-
Tracking Difference	-	-	-	-	-	-	-	-	-	0.36%	-
Tracking Error	-	-	-	-	-	-	-	-	-	0.13%	-

Past performance does not predict future returns.

Please see additional information / glossary.
Based on annual revenue from securities lending divided by average fund AuM over the past year or since the fund started securities lending (fless than one year ago)



This factsheet is as at 28 March 2024 unless otherwise specified.


Top 10 ETF constituents		
Issuer	ISIN	Weight
SAP SE ORD	DE0007164600	9.82%
ALLIANZ	DE0008404005	9.75%
SIEMENS ORD	DE0007236101	9.43%
DEUTSCHE TELEKOM AG ORD	DE0005557508	6.99%
MUNICH RE ORD	DE0008430026	5.53%
MERCEDES-BENZ GROUP N AG	DE0007100000	5.29%
BASF SE ORD	DE000BASF111	4.23%
INFINEON TECHNOLOGIES ORD	DE0006231004	3.69%
DEUTSCHE POST ORD	DE0005552004	3.44%
DEUTSCHE BOERSE AG ORD	DE0005810055	3.23%

ETF Fundamentals	
ETF PE Ratio (Forward)	12.06
ETF PE Ratio (Trailing)	12.24
Number of Securities in the Fund	37

Source: DWS, 28 March 2024

Index information	
Index Name	DAX ESG Screened Index
Index Provider	STOXX Ltd.
Bloomberg Symbol	DAXESGSN
Index Type	Total Return Net
Index Base Currency	EUR
Number of Index constituents	36
Index Rebalance Frequency	Quarterly

Source: Index Provider



Further information on Xtrackers

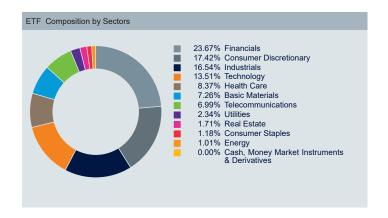
DWS CH AG **Xtrackers** Prime Tower - Hardstrasse 201 CH-8021 Zürich

Hotline: +41 (44) 227 3747 Webseite: www.etf.dws.com/en-ch/ E-Mail: Xtrackers.Switzerland@dws.com

DAX ESG Screened UCITS ETF

Source: DWS Figures may not always add up to 100.00% due to rounding







Additional Information

A Glossary of Terms is available at Xtrackers.com.

ETF performance is shown on NAV basis, net of fees and index replication costs. ETF performance includes reinvested dividends. Index performance is calculated on a total return basis. On restructuring event dates, index values are re-based to match the index level of the previous index. Volatility is calculated since launch of the share class.

Disclaimer

The information included in this document is intended to be advertising of the aforementioned financial services / financial products, according to Art. 68 of the Financial Services Act (FinSA). This document has been prepared without consideration of the investment needs, objectives or financial circumstances of any investment enders, objectives and financial circumstances. Information in this document has been obtained or derived from sources believed to be reliable and current. However, accuracy or completeness of the sources cannot be guaranteed. DWS does not give tax or legal advice. Investors should seek advice from their own tax experts and lawyers, when considering investments and strategies suggested by DWS. Investments with DWS are not guaranteed, unless specified. Unless notified to the contrary in a particular case, investment instruments are not insured by the Federal Deposit Insurance Corporation ("FDIC") or any other governmental entity, and are not guaranteed by obligations of DWS or its affiliates.

Investments are subject to various risks, including market fluctuations, regulatory change, countery is affiliates.

Investments are subject to various risks, including market fluctuations, regulatory change, countery or there jurised, possible delays in repayment and loss of income and principal invested. The value of investments can fall as well as rise and you may not recover the amount originally invested at any point in time. Furthermore, substantial fluctuations of the value of the investment are possible even over short periods of time. This document is not directed to, or intended for distribution to or use by, any person or entity who is a citizen or resident of or located in any locality, state, country or other jurisdiction, including the United States, where such distribution, publication, availability or use would be contrary to law or regulation or which would subject DWS to any registration or ilcensing requirement within such jurisdiction not currently met within such jur

CH-12/0 Geneva. Any investment decision in relation to a fund should be based solely on the latest version of the prospectus, the audited annual and, if more recent, un-audited semi-annual reports and the Key Information Document (KID or Basisinformationsblatt ("BIB")), all of which are available in English upon request to DWS Investment S.A., 2, Boulevard Konrad Adenauer, L-1115 Luxembourg or on www.Xtrackers.com. Investors can also request these documents from the registered office of the Swiss Representative at DWS CH AG, Hardstrasses 201, CH-8005 24/etf.dws.com/en-ch/ in English and https://eft.dws.com/en-ch/ in English and https://eft.dws.com/en-c

DAX ESG Screened Index is a registered trademark of Deutsche Börse AG. This financial instrument is neither sponsored nor promoted, distributed or in any other manner supported by Deutsche Börse AG (the "Licensor"). Neither the publication of the Index by the Licensor nor the granting of a license regarding the Index as well as the Index Trademark for the utilization in connection with the financial instrument or other securities or financial products, which derived from the Index, represents a recommendation by the Licensor for a capital investment or contains in any manner a warranty or opinion by the Licensor with respect to the attractiveness on an investment in this product.