WS

This factsheet is as at 28 March 2024 unless otherwise specified.

Xtrackers MSCI EMU ESG UCITS ETF 1C a sub fund of Xtrackers (IE) Plc

- Provides diversified exposure to large and mid-cap Equities that exhibit higher ESG characteristics, and lower carbon exposure compared to their peers

IE00BNC1G699

21 January 2021

Direct Replication

DWS Investments UK Ltd

DWS Investment GmbH

State Street Custodial Services (Ireland) Limited

EUR

EUR

Ireland

0.20% p.a.

Capitalising

EUR 71.65

875,750.00

EUR 62.75 Million

- ESG Methodology

Fund information

Fund Currency

Domicile

Custodian

All-in fee1

Fund launch date

Share class currency

Portfolio Methodology

Sub-Portfolio Manager

Investment Manager

Income treatment

Total Fund Assets

Total Shares Outstanding

NAV per Share

ISIN

Reference Index key features

The MSCI EMU Low Carbon SRI Leaders Index aims to reflect the performance of the following market:

- Large and mid-cap companies in the European Economic and Monetary Union (EMU) with high ESG characteristics and low carbon exposure, relative to their peers

- Weighted by free-float adjusted market capitalisation

- Reviewed on a quarterly basis

Additional information on the index, selection and weighting methodology is available at www.msci.com

14.		1
- N6	ev F	ISKS

- -The value of your investment may go down as well as up and past performance does not predict future returns. Investor capital may be at risk up to a total loss.
- The value of an investment in shares will depend on a number of factors including, but not limited to, market and economic conditions, sector, geographical region and political events.
- The Fund is exposed to market movements in a single country or region which may be adversely affected by political or economic developments, government action or natural events that do not affect a fund investing in broader markets.
- The Fund follows a rules-based strategy which will deviate from the overall market or parent index. Your investment is likely to be less diversified and there is no guarantee that the index's 'rules-based' strategy will be achieved.

Please see additional information / glossar

Listing and trading information				
Exchange	Bloomberg Ticker	Reuters RIC	Trading Currency	
Xetra	XZEZ GY	XZEZ.DE	EUR	
SIX Swiss Exchange	XZEZ SW	XZEZ.S	CHF	
London Stock Exchange	XZEZ LN	XZEZ.L	GBP	
Italian Stock Exchange	XZEZ IM	XZEZ.MI	EUR	

Cumulative performance figures						
	1 Month	3 Months	6 Months	1 Year	3 Years	Annualised Volatility
Share Class	3.56%	8.61%	17.65%	14.99%	23.61%	17.64%
Index	3.57%	8.65%	17.70%	14.67%	22.41%	17.40%
Tracking Difference	-0.01%	-0.04%	-0.06%	0.32%	1.19%	-
Tracking Error	0.02%	0.02%	0.03%	0.13%	0.19%	-

Calendar year performance figures

	2022	2023	YTD
Share Class	-15.77%	18.49%	8.61%
Index	-16.02%	18.15%	8.65%
Tracking Difference	0.25%	0.34%	-0.04%
Tracking Error	0.15%	0.13%	0.02%

Historical Performance % 27 18 9 0 -9 -18 Benchmark Date Mar21 Sep21 Sep23 Mar24 Mar22 Sep22 Mar23 Source: DWS, Index Provider

Rolling performance figures				
	3/21 - 3/22	3/22 - 3/23	3/23 - 3/24	Since Iaunch
Share Class	0.59%	6.86%	14.99%	9.10%
Index	0.19%	6.55%	14.67%	8.77%
Tracking Difference	0.39%	0.32%	0.32%	0.40%
Tracking Error	0.25%	0.15%	0.13%	0.18%

Past performance does not predict future returns.

THINK ETF. THINK X.

At a Glance

⁻ Direct investment in EMU Equities

NWS Xtrackers

This factsheet is as at 28 March 2024 unless otherwise specified.

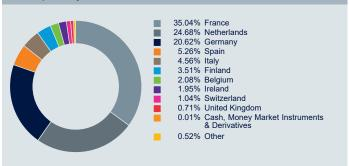
Top 10 ETF constituents					
lssuer		ISIN	Weight		
ASML HOLDING ORD		NL0010273215	11.77%		
SCHNEIDER ELECTRIC SE		FR0000121972	6.07%		
L OREAL S.A.	L OREAL S.A.				
HERMES INTL ORD		FR0000052292	3.99%		
BNP PARIBAS SA	FR0000131104	3.62%			
AXA ORD	FR0000120628	3.36%			
MUNICH RE ORD	DE0008430026	3.28%			
INDUSTRIA DISENO TEXTIL ORD	ES0148396007	2.71%			
ING GROEP ORD		NL0011821202	2.69%		
PROSUS NV ORD		NL0013654783	2.26%		
ETF Fundamentals					
ETF PE Ratio (Forward)	14.32				
ETF PE Ratio (Trailing)	15.53				
Number of Securities in the Fund	97				

Source: DWS, 28 March 2024

MSCI EMU ESG UCITS ETF

Source: DWS Figures may not always add up to 100.00% due to rounding

ETF Composition by Countries



ETF Composition by Sectors




Index information	
Index Name	MSCI EMU Low Carbon SRI Leaders Index
Index Provider	MSCI INC.
Bloomberg Symbol	NE733438
Index Type	Total Return Net
Index Base Currency	EUR
Number of Index constituents	94
Index Rebalance Frequency	Quarterly
a second a la seconda de la	

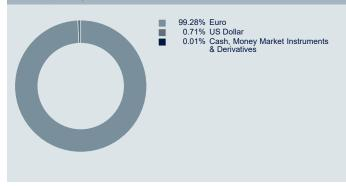
Hotline: +41 (44) 227 3747

Webseite: www.etf.dws.com/en-ch/

E-Mail: Xtrackers.Switzerland@dws.com

Source: Index Provide





Further information on Xtrackers

DWS CH AG Xtrackers Prime Tower - Hardstrasse 201 CH-8021 Zürich

Additional Information

A Glossary of Terms is available at Xtrackers.com.

ETF performance is shown on NAV basis, net of fees and index replication costs. Index performance is calculated on a total return basis. Volatility is calculated since launch of the share class.

Disclaimer

Disclaimer
The information included in this document is intended to be advertising of the aforementioned financial services / financial products, according to Art. 68 of the Financial Services Act (FinSA). This document has been prepared
without consideration of the investment aeds services of any investor. Before making an investment decision, investors need to consider, with or without the assistance of an investment adviser,
whether the investments and strategies described or provided by DWS are appropriate in light of their particular investment needs, objectives and financial circumstances. Information in this document has been obtained or derived
from sources believed to be reliable and current. However, accuracy or completeness of the sources cannot be guaranteed. DWS does not give tax or legal advice. Investors should seek advice from their own tax experts and
lawyers, when considering investments and strategies suggested by DWS. Investments with DWS are not guaranteed. JUNS does not give tax or legal advice. Investors should seek advice from their own tax experts and
possible dealys in repayment and loss of income and principal invested. The value of investments can fall as well as
rise and you may not recover the amount originally invested at any point in time. Furthermore, substantial fluctuations of the value of the investment are possible even over short periods of time. This document is not directed to,
or intended for distribution to rus by, any person or entity who is a citizen or resident of or located in any locality, state, country or other jurisdiction, including the United States, where such distribution, publication, availability or
use would be contrary to law or regulation or which would subject DWS to any registration or licensing requirement within such jurisdiction. Investores must buy and must usually sell shares in Xtrackers UCITS ETFs on a
secondary market with the assistance of an intermediary (e.g. a stockbroker) and may increase of each investors may pay more than the current ne

Any investment decision in relation to a fund should be based solely on the latest version of the prospectus, the audited annual and, if more recent, un-audited semi-annual reports and the Key Information Document (KID Any investment decision in relation to a fund should be based solery on the fates version of the prospects, the addited and and, if more recent, unreadited semi-anitidat reports and the Rey information bounder (ND) or Basisification of the prospects, the addited and and, if more recent, unreadited semi-anitidat reports and the Rey information bounder (ND) or Basisification or Basis and B

Index Disclaimer

The funds or securities referred to herein are not sponsored, endorsed, or promoted by MSCI, and MSCI bears no liability with respect to any such funds or securities or any index on which such funds or securities are based. The Prospectus of Xtrackers MSCI EMU ESG UCITS ETF contains a more detailed description of the limited relationship MSCI has with Xtrackers and any related funds.

THINK ETF. THINK X.